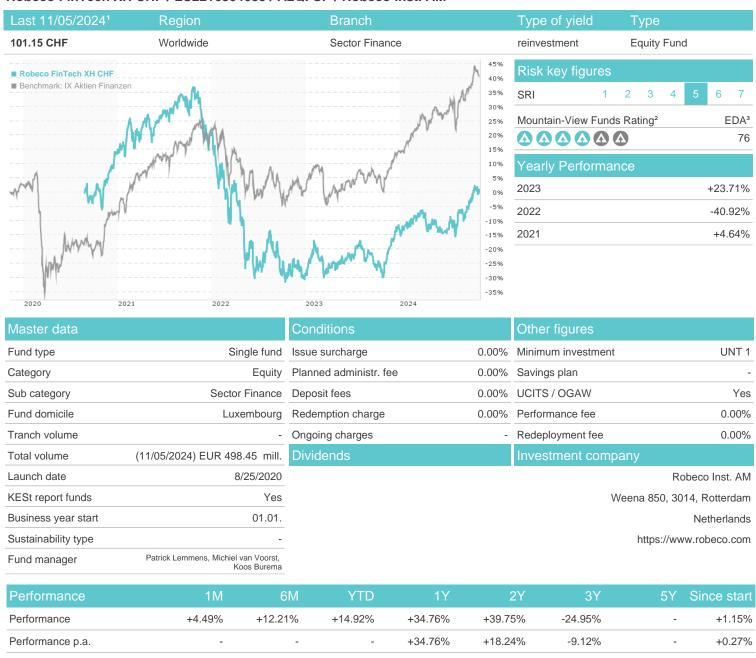




Robeco FinTech XH CHF / LU2216804059 / A2QFSP / Robeco Inst. AM



Performance	1M	6M	YTD	1Y	2Y	3Y	5Y	Since start
Performance	+4.49%	+12.21%	+14.92%	+34.76%	+39.75%	-24.95%	-	+1.15%
Performance p.a.	-	-	-	+34.76%	+18.24%	-9.12%	-	+0.27%
Sharpe ratio	4.73	1.56	1.00	2.18	0.88	-0.52	-	-0.13
Volatility	14.99%	14.64%	14.86%	14.61%	17.25%	23.44%	0.00%	21.49%
Worst month	-	-0.52%	-7.04%	-7.04%	-7.04%	-11.85%	-11.85%	-11.85%
Best month	-	4.47%	6.87%	15.19%	15.19%	15.19%	15.19%	15.19%
Maximum loss	-2.77%	-7.62%	-9.80%	-9.80%	-15.65%	-49.26%	0.00%	-

Distribution permission

Austria, Germany, Switzerland, Czech Republic

¹ Important note on update status: The displayed date refers exclusively to the calculation of the NAV.

² The Mountain-View Data Fund Rating calculates a computative ranking for funds using yield, volatility and trend data. For more information visit MVD Funds Rating

³ Displays the Ethical-Dynamical Ratio calculated according to standard criteria. The maximum value is 100. For more information visit EDA



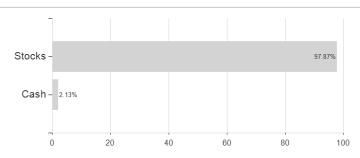


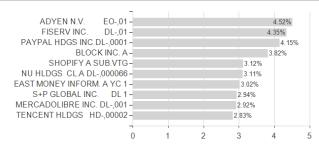
Robeco FinTech XH CHF / LU2216804059 / A2QFSP / Robeco Inst. AM

Assessment Structure

Assets

Largest positions





Countries

Branches

Currencies

