



JPMorgan Funds - Income Fund I (mth) - USD / LU2050432926 / A2PRFW / JPMorgan AM (EU)

Last 07/26/2024 ¹	Region	Branch		Type of yield	Туре
84.95 USD	Worldwide	Bonds: Mixed		paying dividend	Fixed-Income Fund
■ JPMorgan Funds - Income ■ Benchmark: IX Anleihen ger		2023	0.435 0.435 0.435 4% 2% 0% -2% -4% -6% -8% -10% -12% -14% -16%	Risk key figures SRI 1 Mountain-View Funds A A A A A Yearly Performance 2023 2022 2021 2020	-
Master data		Conditions		Other figures	
Fund type	Single fund	Issue surcharge	0.00%	Minimum investment	USD 10,000,000.00
Category	Bonds	Planned administr. fee	0.00%	Savings plan	-
Sub category	Bonds: Mixed	Deposit fees	0.00%	UCITS / OGAW	Yes
Fund domicile	Luxembourg	Redemption charge	0.00%	Performance fee	0.00%
Tranch volume	(07/26/2024) USD 42.37 mill.	Ongoing charges	-	Redeployment fee	0.00%
Total volume	(07/26/2024) USD 10,211.20 mill.	Dividends		Investment compa	ny
Launch date	10/17/2019	01.07.2024	0.44 USD		JPMorgan AM (EU)
KESt report funds	No	03.06.2024	0.44 USD	РО В	ox 275, 2012, Luxembourg
Business year start	01.07.	01.05.2024	0.44 USD		Luxembourg
Sustainability type	-	02.04.2024	0.44 USD	https://www.jpmo	organassetmanagement.de
Fund manager	Andrew Norelli, Drew Headley, Tom	01.03.2024	0.44 USD		
Performance	Hauser 1M (6M YTD	1Y :	2Y 3Y	5Y Since start
Performance	+1.00% +3.4	5% +3.80% +	-7.89% +7.7	1% +0.94%	- +9.20%
Performance p.a.	-	+	-7.87% +3.7	8% +0.31%	- +1.86%
Sharpe ratio	4.62 1	.65 1.51	1.49 0	.02 -0.91	0.37
Volatility	2.00% 2.0	2% 2.07%	2.82% 3.8	5% 3.74%	0.00% 5.01%
Worst month	0.2	9% -0.29% -	-0.91% -3.5	0% -4.03%	-9.86% -9.86%
Best month	- 1.0	2% 2.30%	2.88% 2.9	2% 2.92%	2.92% 2.92%
Maximum loss	-0.21% -0.7	8% -0.78% -	-2.20% -6.8	3% -11.40%	0.00% -

Austria, Germany, Switzerland, Luxembourg

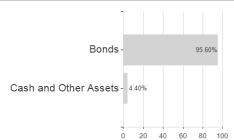
¹ Important note on update status: The displayed date refers exclusively to the calculation of the NAV.
2 The Mountain-View Data Fund Rating calculates a computative ranking for funds using yield, volatility and trend data. For more information visit MVD Funds Rating
3 Displays the Ethical-Dynamical Ratio calculated according to standard criteria. The maximum value is 100. For more information visit EDA

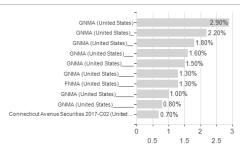


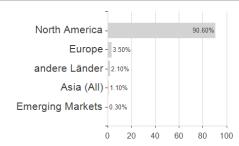


JPMorgan Funds - Income Fund I (mth) - USD / LU2050432926 / A2PRFW / JPMorgan AM (EU)









Currencies

