



-24.03%

JPMorgan Funds - Emerging Markets Corporate Bond Fund C (acc) - SEK (hedged) / LU1502643080 / A2AS04 /

Last 10/18/2024 ¹	Region		Branch			Type of yield	Type	
1072.69 SEK	Emerging Markets		Corporate Bond	ds		reinvestment	Fixed-Incon	ne Fund
	ng Markets Corporate Bond Fund C ((acc) - SE	EK (hedged)		10%	Risk key figures		
Benchmark: IX Anleihen Unit	errehmen USD				8%	SRI 1	2 3 4	5 6 7
AN/	Mary mary languages				4%	Mountain-View Fund	s Rating²	EDA
my				5	2%		Δ	70
	·····			are property	-2%	Yearly Performa	nce	
	/\h		λ	War of the same	4% 6%	2023		+4.34%
	V	1	A MANA I	whom John	8%	2022		-14.55%
//		AA	\\ \\\\\\\\\\\\\\\\\\\\\\\\\\\\\\\\\\\		-10%	2021		-0.38%
			My John May My		-12%	2020		+6.75%
					-16%	2019		+9.97%
2020	2021 2022		2023	2024	-18%			
Master data			Conditions			Other figures		
und type	Single	fund	Issue surcharge		0.00%	Minimum investment	USD ²	10,000,000.0
Category	В	onds	Planned administr. fee		0.00%	Savings plan		
Sub category	Corporate Bonds		Deposit fees		0.00%	UCITS / OGAW		Ye
und domicile	Luxemb	oourg	Redemption charge		0.00%	Performance fee		0.00%
ranch volume	(10/18/2024) USD 1.16 mill.		Ongoing charges		-	Redeployment fee 0.00		
otal volume	(10/18/2024) USD 612.33	mill.	Dividends			Investment comp	any	
aunch date	11/11/	2016					JPMo	rgan AM (EL
ESt report funds	No					PO	Box 275, 2012	, Luxembour
susiness year start	0	1.07.						Luxembour
Sustainability type						https://www.jpr	morganassetma	anagement.de
Fund manager	Leah Parento, Pierre-Yves Ba Sebastian Teod							
Performance	1M	61	M YTD	1Y		2Y 3Y	5Y	Since star
Performance	+0.18%	+5.82	% +6.20%	+14.28%	+19.7	7% -5.81%	+2.32%	+7.279
Performance p.a.	-			+14.24%	+9.4	3% -1.97%	+0.46%	+0.899
Sharpe ratio	-0.34	4.0	04 1.93	3.46	1	.53 -1.11	-0.49	-0.4
/olatility	2.92%	2.16	% 2.42%	3.20%	4.0	7% 4.69%	5.61%	4.739
Vorst month	-	-1.19	% -1.19%	-2.01%	-2.98	8% -5.82%	-12.28%	-12.289
Best month	-	1.36	% 3.10%	4.52%	6.7	1% 6.71%	6.71%	6.71%
Mandana Inna	4.070/	4.07	0/ 4.500/	4.500/	7.4	00/ 00 750/	0.4.000/	

Maximum loss

Austria, Germany, Switzerland, Luxembourg, Czech Republic

-1.07%

-1.07%

-1.50%

-1.50%

-7.43%

-22.75%

¹ Important note on update status: The displayed date refers exclusively to the calculation of the NAV.
2 The Mountain-View Data Fund Rating calculates a computative ranking for funds using yield, volatility and trend data. For more information visit MVD Funds Rating
3 Displays the Ethical-Dynamical Ratio calculated according to standard criteria. The maximum value is 100. For more information visit EDA

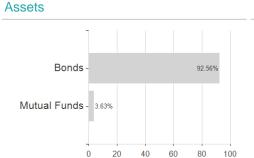




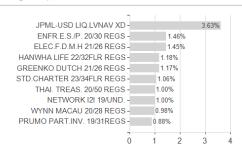
JPMorgan Funds - Emerging Markets Corporate Bond Fund C (acc) - SEK (hedged) / LU1502643080 / A2AS04 /

Assessment Structure

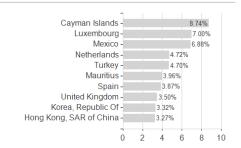




Largest positions



Countries



Issuer Duration Currencies

