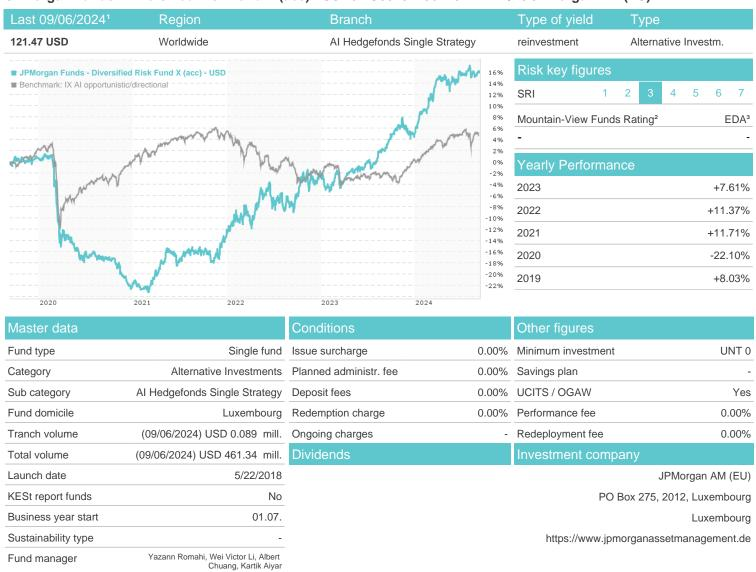




JPMorgan Funds - Diversified Risk Fund X (acc) - USD / LU0875419672 / A1KBQE / JPMorgan AM (EU)



Performance	1M	6M	YTD	1Y	2Y	3Y	5Y	Since start
Performance	+0.98%	+4.11%	+10.89%	+13.86%	+24.93%	+38.68%	+16.52%	+21.47%
Performance p.a.	-	-	-	+13.82%	+11.76%	+11.52%	+3.10%	+3.14%
Sharpe ratio	2.45	0.94	2.52	1.91	1.32	1.06	-0.05	-0.05
Volatility	3.57%	5.18%	5.15%	5.45%	6.29%	7.64%	7.48%	6.80%
Worst month	-	-1.18%	-1.18%	-1.18%	-1.96%	-2.65%	-9.39%	-9.39%
Best month	-	3.07%	4.03%	4.03%	4.03%	5.73%	5.73%	5.73%
Maximum loss	-0.80%	-2.55%	-2.55%	-3.58%	-3.97%	-5.60%	-24.32%	_

Distribution permissior

Austria, Germany, Switzerland, Luxembourg

¹ Important note on update status: The displayed date refers exclusively to the calculation of the NAV.

² The Mountain-View Data Fund Rating calculates a computative ranking for funds using yield, volatility and trend data. For more information visit MVD Funds Rating

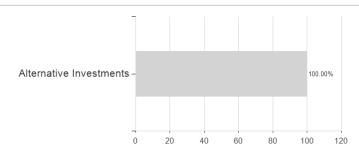
³ Displays the Ethical-Dynamical Ratio calculated according to standard criteria. The maximum value is 100. For more information visit



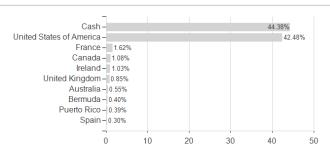
JPMorgan Funds - Diversified Risk Fund X (acc) - USD / LU0875419672 / A1KBQE / JPMorgan AM (EU)







Countries



Largest positions



Branches

