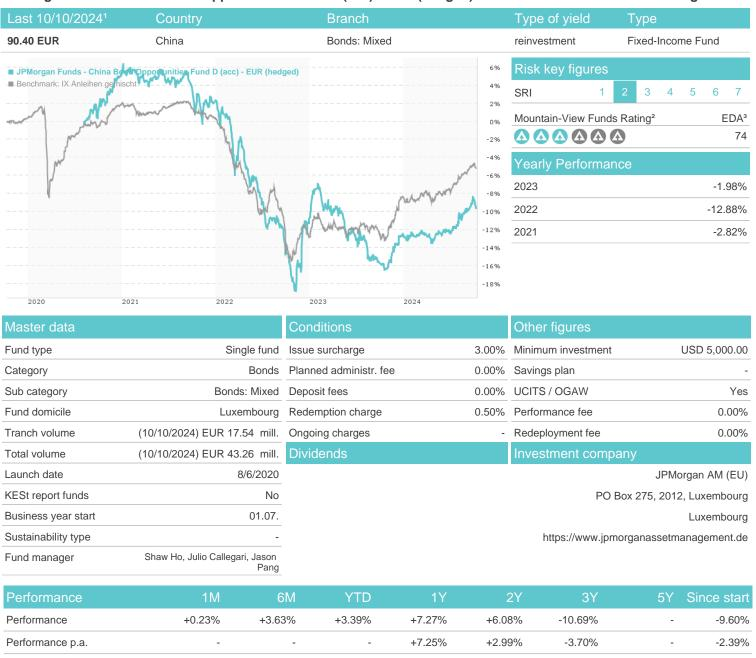




JPMorgan Funds - China Bond Opportunities Fund D (acc) - EUR (hedged) / LU2207985008 / JPMF15 / JPMorgan AM



Performance	1M	6M	YTD	1Y	2Y	3Y	5Y	Since start
Performance	+0.23%	+3.63%	+3.39%	+7.27%	+6.08%	-10.69%	-	-9.60%
Performance p.a.	-	-	-	+7.25%	+2.99%	-3.70%	-	-2.39%
Sharpe ratio	-0.09	1.15	0.36	1.21	-0.05	-1.38	-	-1.20
Volatility	4.36%	3.59%	3.17%	3.33%	4.96%	5.05%	0.00%	4.72%
Worst month	-	-1.04%	-1.04%	-1.04%	-4.18%	-4.18%	-4.18%	-4.18%
Best month	-	1.64%	1.64%	3.03%	4.94%	4.94%	4.94%	4.94%
Maximum loss	-1.35%	-1.35%	-1.57%	-1.57%	-10.25%	-21.27%	0.00%	-

Distribution permission

Austria, Germany, Switzerland, Czech Republic

¹ Important note on update status: The displayed date refers exclusively to the calculation of the NAV.

² The Mountain-View Data Fund Rating calculates a computative ranking for funds using yield, volatility and trend data. For more information visit MVD Funds Rating

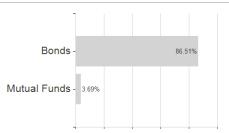
³ Displays the Ethical-Dynamical Ratio calculated according to standard criteria. The maximum value is 100. For more information visit EDA




JPMorgan Funds - China Bond Opportunities Fund D (acc) - EUR (hedged) / LU2207985008 / JPMF15 / JPMorgan AM



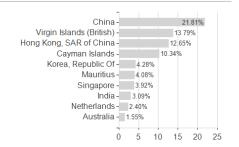
Assets



Largest positions



Countries



Issuer Duration Currencies

