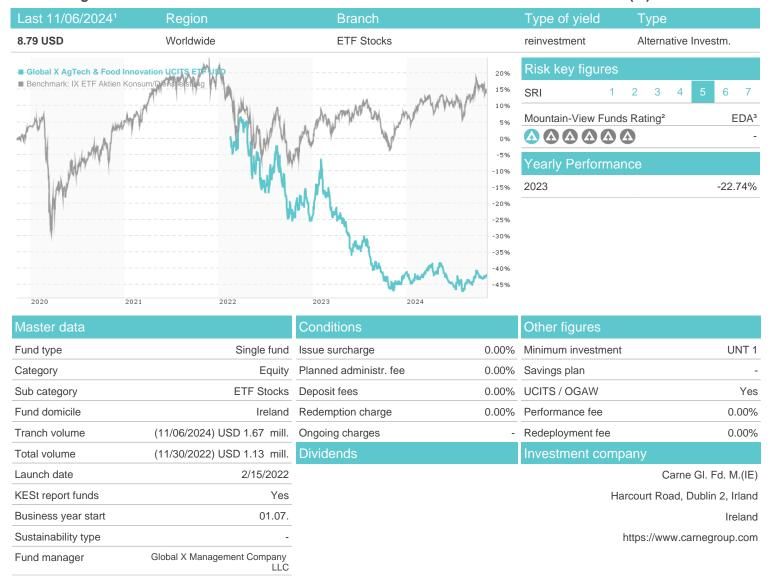




# Global X AgTech & Food Innovation UCITS ETF USD / IE000EBFYWX3 / A3E40S / Carne Gl. Fd. M.(IE)



Performance	1M	6M	YTD	1Y	2Y	3Y	5Y	Since start
Performance	-0.23%	-3.72%	-0.90%	+4.89%	-25.95%	-	-	-41.87%
Performance p.a.	-	-	-	+4.88%	-13.95%	-	-	-18.04%
Sharpe ratio	-0.62	-0.70	-0.29	0.12	-0.96	-	-	-0.99
Volatility	9.28%	14.77%	14.42%	14.90%	17.75%	0.00%	0.00%	21.34%
Worst month	-	-5.65%	-5.65%	-5.65%	-14.81%	-14.81%	0.00%	-14.81%
Best month	-	5.29%	6.23%	6.23%	18.21%	18.21%	0.00%	18.21%
Maximum loss	-2.38%	-14.24%	-14.24%	-14.24%	-43.35%	0.00%	0.00%	-

#### Distribution permission

Austria, Germany, Switzerland

<sup>1</sup> Important note on update status: The displayed date refers exclusively to the calculation of the NAV.

<sup>2</sup> The Mountain-View Data Fund Rating calculates a computative ranking for funds using yield, volatility and trend data. For more information visit MVD Funds Rating

<sup>3</sup> Displays the Ethical-Dynamical Ratio calculated according to standard criteria. The maximum value is 100. For more information visit EDA

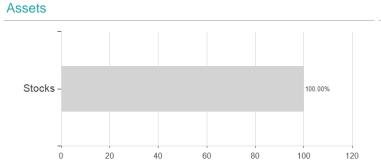




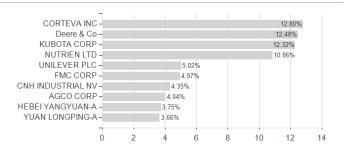
# Global X AgTech & Food Innovation UCITS ETF USD / IE000EBFYWX3 / A3E40S / Carne GI. Fd. M.(IE)

### Assessment Structure

#### 7 to o o o o morni Otraotar



# Largest positions



# Countries Branches

