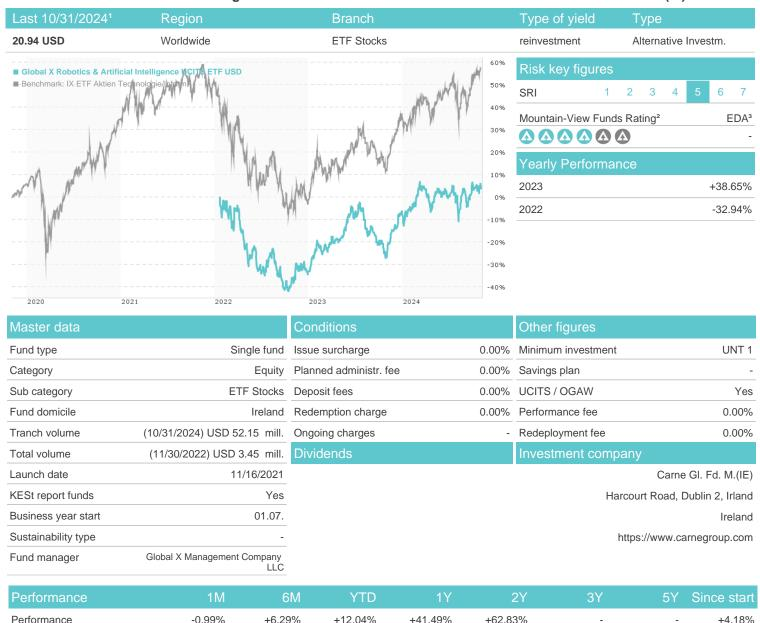




Global X Robotics & Artificial Intelligence UCITS ETF USD / IE00BLCHJB90 / A2QPBW / Carne Gl. Fd. M.(IE)



Performance	1M	6M	YTD	1Y	2Y	3Y	5Y	Since start
Performance	-0.99%	+6.29%	+12.04%	+41.49%	+62.83%	-	-	+4.18%
Performance p.a.	-	-	-	+41.35%	+27.56%	-	-	+1.48%
Sharpe ratio	-0.93	0.49	0.60	2.02	1.26	-	-	-0.07
Volatility	15.27%	19.87%	19.43%	19.05%	19.52%	0.00%	0.00%	23.06%
Worst month	-	-5.52%	-5.52%	-8.70%	-8.70%	-17.97%	0.00%	-17.97%
Best month	-	2.39%	8.10%	17.09%	17.09%	17.09%	0.00%	17.09%
Maximum loss	-3.39%	-14.95%	-16.29%	-16.29%	-25.19%	0.00%	0.00%	-

Distribution permission

Austria, Germany, Switzerland

Important note on update status: The displayed date refers exclusively to the calculation of the NAV.

² The Mountain-View Data Fund Rating calculates a computative ranking for funds using yield, volatility and trend data. For more information visit MVD Funds Rating

³ Displays the Ethical-Dynamical Ratio calculated according to standard criteria. The maximum value is 100. For more information visit EDA

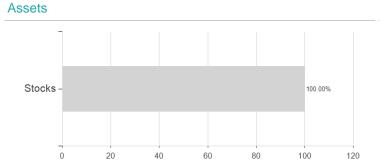




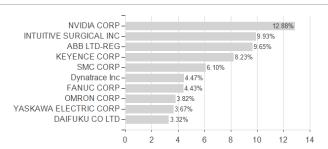
Global X Robotics & Artificial Intelligence UCITS ETF USD / IE00BLCHJB90 / A2QPBW / Carne Gl. Fd. M.(IE)



7 tooosoomont Otractar



Largest positions



Countries

