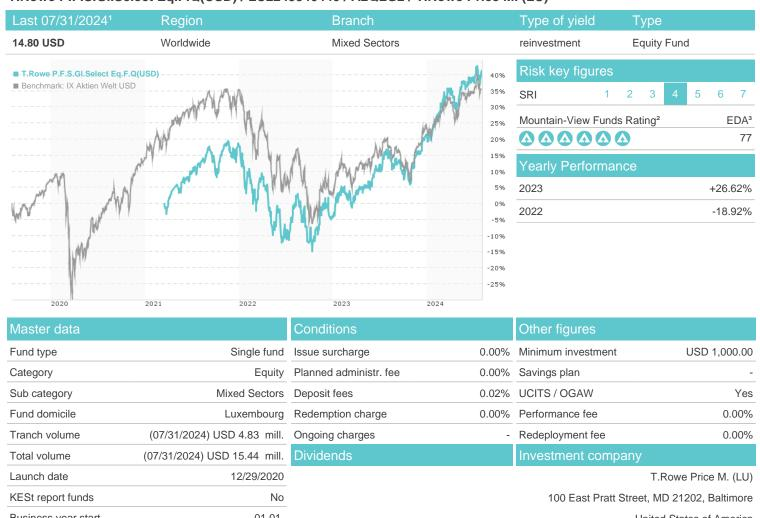




T.Rowe P.F.S.GI.Select Eq.F.Q(USD) / LU2243340440 / A2QLG2 / T.Rowe Price M. (LU)



Business year start 01.01. United States of America Sustainability type https://www.troweprice.com

Fund manager Peter Bates

0								
Performance	1M	6M	YTD	1Y	2Y	3Y	5Y	Since start
Performance	+2.14%	+12.80%	+16.54%	+21.11%	+41.90%	+25.96%	-	+41.36%
Performance p.a.	-	-	-	+21.05%	+19.12%	+8.00%	-	+10.79%
Sharpe ratio	2.05	1.89	2.21	1.43	1.00	0.25	-	0.42
Volatility	12.54%	12.52%	12.09%	12.20%	15.51%	17.58%	0.00%	16.95%
Worst month	-	-3.52%	-3.52%	-3.52%	-8.51%	-9.46%	0.00%	-9.46%
Best month	-	4.50%	4.87%	7.84%	10.66%	10.66%	0.00%	10.66%
Maximum loss	-4.01%	-5.48%	-5.48%	-9.08%	-17.31%	-28.73%	0.00%	-

Germany, Switzerland

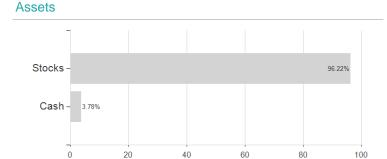
¹ Important note on update status: The displayed date refers exclusively to the calculation of the NAV.
2 The Mountain-View Data Fund Rating calculates a computative ranking for funds using yield, volatility and trend data. For more information visit MVD Funds Rating

³ Displays the Ethical-Dynamical Ratio calculated according to standard criteria. The maximum value is 100. For more information visit EDA

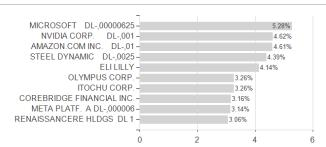


T.Rowe P.F.S.GI.Select Eq.F.Q(USD) / LU2243340440 / A2QLG2 / T.Rowe Price M. (LU)

Assessment Structure



Largest positions



Countries Branches Currencies

