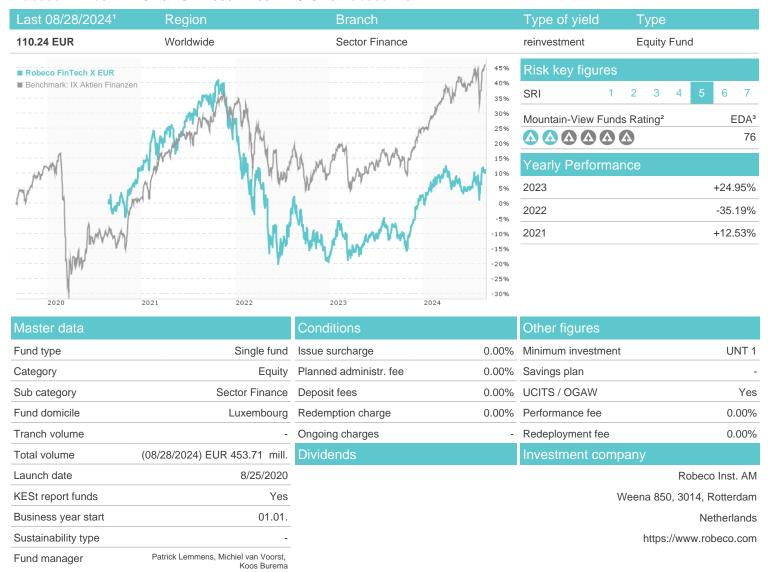




## Robeco FinTech X EUR / LU2216804216 / A2QFSK / Robeco Inst. AM



Performance	1M	6M	YTD	1Y	2Y	3Y	5Y	Since start
Performance	+2.04%	+0.94%	+7.42%	+21.96%	+15.69%	-18.64%	-	+10.24%
Performance p.a.	-	-	-	+21.89%	+7.56%	-6.65%	-	+2.46%
Sharpe ratio	1.08	-0.11	0.54	1.26	0.23	-0.45	-	-0.05
Volatility	22.45%	14.84%	14.86%	14.69%	17.94%	22.50%	0.00%	21.01%
Worst month	-	-5.85%	-5.85%	-5.85%	-8.40%	-9.51%	0.00%	-9.51%
Best month	-	5.22%	6.25%	12.51%	12.51%	12.64%	0.00%	12.64%
Maximum loss	-7.43%	-9.92%	-9.92%	-9.92%	-17.93%	-43.36%	0.00%	-

## Distribution permission

Austria, Germany, Switzerland

<sup>1</sup> Important note on update status: The displayed date refers exclusively to the calculation of the NAV.

<sup>2</sup> The Mountain-View Data Fund Rating calculates a computative ranking for funds using yield, volatility and trend data. For more information visit MVD Funds Rating

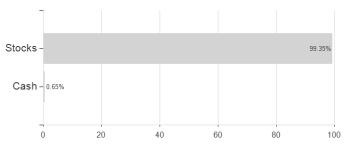
<sup>3</sup> Displays the Ethical-Dynamical Ratio calculated according to standard criteria. The maximum value is 100. For more information visit EDA

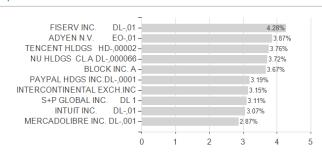


## Robeco FinTech X EUR / LU2216804216 / A2QFSK / Robeco Inst. AM









Countries **Branches** Currencies

