



# iShares USD HY Corp Bd.ESG UE / IE00BKF09C98 / A2PNJM / BlackRock AM (IE)

Last 08/22/2024 <sup>1</sup>	Country	Branch			Type of yield	Туре	
4.63 USD	United States of America	ETF Bonds			paying dividend Alternative Investm.		Investm.
■ iShares USD HY Corp Bd.E.  ■ Benchmark: IX ETF Unterneh		0.1401	0.1646	18% 16% 14% 12% 10% 8% 6% 6% 4% 2% 0% -2% -4% -6% -8% -10% -12% -12% -14% -16% -18%	Risk key figures SRI 1  Mountain-View Fund A A A A C  Yearly Performate 2023 2022 2021 2020	<b>A</b>	5 6 7  EDA <sup>3</sup> 72  +12.35%  -12.04%  +4.04%  +6.26%
2020	2021 2022	2023	2024	-20%			
Master data		Conditions			Other figures		
Fund type	Single fund	Issue surcharge	(	0.00%	Minimum investment		UNT 1
Category	Bonds	Planned administr. fee	) (	0.00%	Savings plan		-
Sub category	ETF Bonds	Deposit fees	(	0.00%	UCITS / OGAW		Yes
Fund domicile	Ireland	Redemption charge	(	0.00%	Performance fee		0.00%
Tranch volume	(08/22/2024) USD 338.80 mill	Ongoing charges		-	Redeployment fee		0.00%
Total volume	(08/22/2024) USD 1,662.99 mill	Dividends			Investment comp	any	
Launch date	11/20/2019	16.05.2024	0.16	6 USD		Black	kRock AM (IE)
KESt report funds	Yes	- 16.11.2023	0.15	5 USD	12 Throgmorton	Avenue, EC2N	N 2DL, London
Business year start	01.11	19.05.2023	0.14	4 USD		U	nited Kingdom
Sustainability type	Ethics/ecology	17.11.2022	0.12	2 USD		https://www.	blackrock.com
Fund manager	BlackRock Asset Management	12.05.2022	0.11	1 USD			
Performance	Ireland Limited	6M YTD	1Y	2	2Y 3Y	5Y	Since start
Performance	+1.74% +5.7	75% +5.75%	+13.50%	+15.95	5% +5.58%	-	+18.31%
Performance p.a.	-		+13.46%	+7.67	7% +1.83%	-	+3.60%
Sharpe ratio	5.33	2.45 1.58	2.29	0.	74 -0.29	-	0.01
Volatility	3.56% 3.3	39% 3.54%	4.35%	5.60	0% 5.97%	0.00%	6.96%
Worst month	1.0	99% -1.09%	-1.37%	-4.26	6% -6.68%	-10.54%	-10.54%
Best month	- 2.0	)4% 3.65%	4.99%	4.99	9% 6.00%	6.00%	6.00%
Maximum loss	-1.01% -1.7	74% -1.74%	-3.38%	-6.37	7% -15.87%	0.00%	-

Austria, Germany

<sup>1</sup> Important note on update status: The displayed date refers exclusively to the calculation of the NAV.
2 The Mountain-View Data Fund Rating calculates a computative ranking for funds using yield, volatility and trend data. For more information visit MVD Funds Rating
3 Displays the Ethical-Dynamical Ratio calculated according to standard criteria. The maximum value is 100. For more information visit EDA






# iShares USD HY Corp Bd.ESG UE / IE00BKF09C98 / A2PNJM / BlackRock AM (IE)

### Assessment Structure

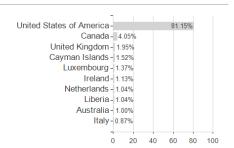
Mutual Funds - 0.88%

# Assets Bonds -

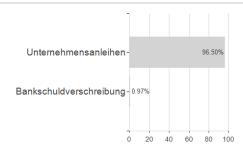
# Largest positions



## Countries



Issuer Duration Currencies



40

80

100

