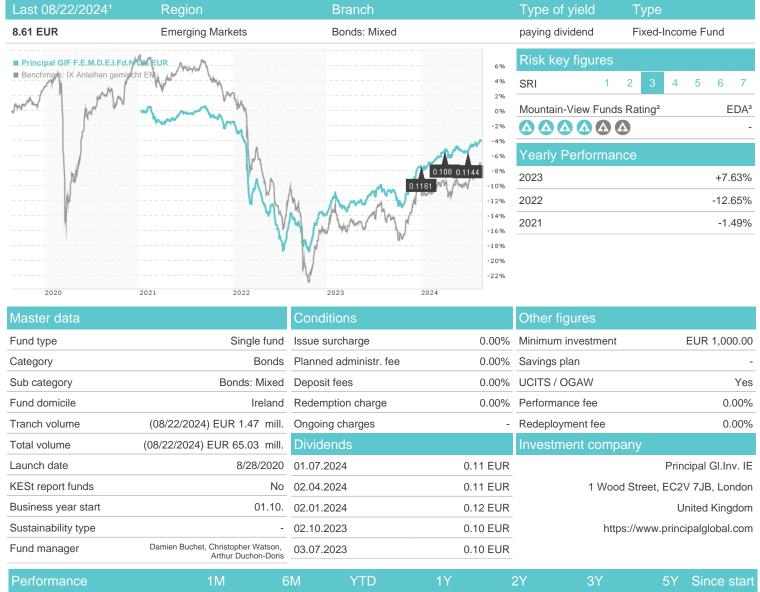




Principal GIF F.E.M.D.E.I.Fd.N Dis EUR / IE00BLB25L74 / A2P87S / Principal GI.Inv. IE



Performance	1M	6M	YTD	1Y	2Y	3Y	5Y	Since start
Performance	+0.73%	+2.96%	+3.70%	+8.24%	+12.16%	-3.99%	-	-3.96%
Performance p.a.	-	-	-	+8.22%	+5.90%	-1.35%	-	-1.11%
Sharpe ratio	2.80	1.06	0.98	1.77	0.78	-1.23	-	-1.26
Volatility	1.93%	2.36%	2.36%	2.66%	3.04%	3.97%	0.00%	3.69%
Worst month	-	-0.58%	-0.58%	-1.09%	-3.54%	-6.53%	0.00%	-6.53%
Best month	-	1.08%	2.51%	2.85%	4.96%	4.96%	0.00%	4.96%
Maximum loss	-0.52%	-1.21%	-1.21%	-2.57%	-5.25%	-19.31%	0.00%	-

Distribution permission

Austria, Germany, Switzerland

¹ Important note on update status: The displayed date refers exclusively to the calculation of the NAV.
2 The Mountain-View Data Fund Rating calculates a computative ranking for funds using yield, volatility and trend data. For more information visit MVD Funds Rating

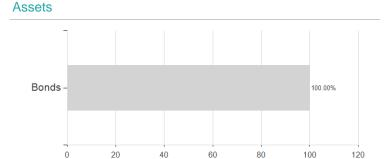
³ Displays the Ethical-Dynamical Ratio calculated according to standard criteria. The maximum value is 100. For more information visit EDA



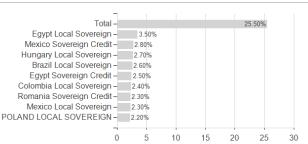


Principal GIF F.E.M.D.E.I.Fd.N Dis EUR / IE00BLB25L74 / A2P87S / Principal GI.Inv. IE





Largest positions



Countries Rating Currencies

