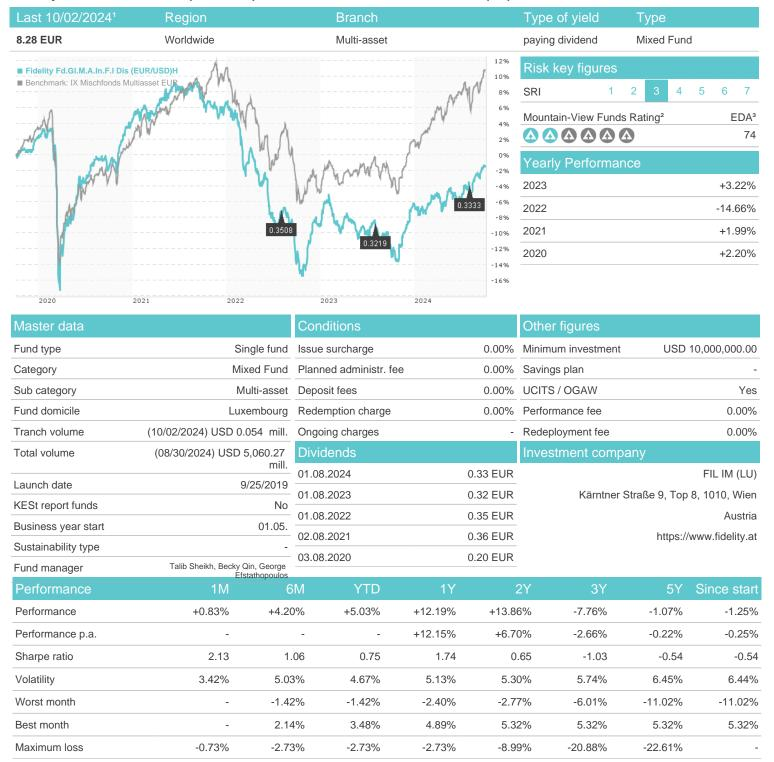




# Fidelity Fd.GI.M.A.In.F.I Dis (EUR/USD)H / LU2055639970 / A2PSLT / FIL IM (LU)



## Distribution permission

Austria, Germany, Switzerland, Luxembourg, Czech Republic

<sup>1</sup> Important note on update status: The displayed date refers exclusively to the calculation of the NAV.
2 The Mountain-View Data Fund Rating calculates a computative ranking for funds using yield, volatility and trend data. For more information visit MVD Funds Rating

<sup>3</sup> Displays the Ethical-Dynamical Ratio calculated according to standard criteria. The maximum value is 100. For more information visit EDA





# Fidelity Fd.GI.M.A.In.F.I Dis (EUR/USD)H / LU2055639970 / A2PSLT / FIL IM (LU)

### Assessment Structure

# Assets Bonds - 48.78% Stocks - 35.91% Mutual Funds - 8.24% Cash - 1.46%

30

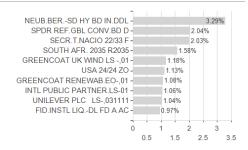
40

50

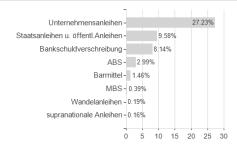




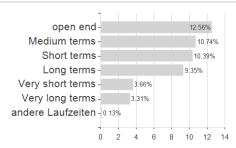
# Largest positions



## Issuer







## Currencies

