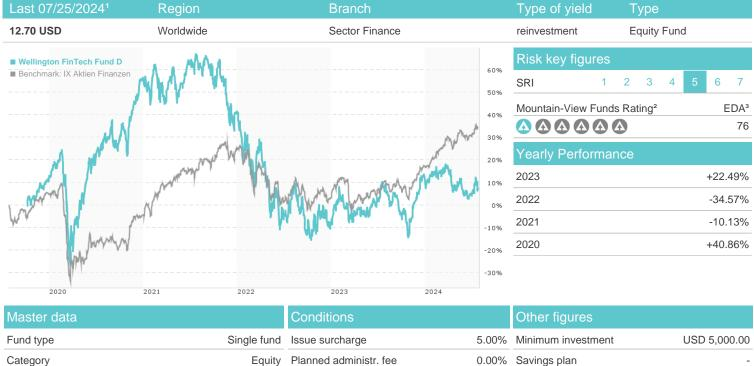




Wellington FinTech Fund D / IE00BDTMQ100 / A2N6C2 / Wellington M.Fd.(IE)



| Master data | | C |
|---------------------|-------------------------------|----|
| Fund type | Single fund | ls |
| Category | Equity | Р |
| Sub category | Sector Finance | D |
| Fund domicile | Ireland | R |
| Tranch volume | (07/25/2024) USD 60.68 mill. | C |
| Total volume | (07/25/2024) USD 160.00 mill. | С |
| Launch date | 8/27/2018 | |
| KESt report funds | Yes | |
| Business year start | 01.01. | |
| Sustainability type | - | |
| Fund manager | Bruce Glazer | |

| Conditions | | Other figures |
|------------------------|-------|------------------|
| Issue surcharge | 5.00% | Minimum investme |
| Planned administr. fee | 0.00% | Savings plan |
| Deposit fees | 0.00% | UCITS / OGAW |
| Redemption charge | 0.00% | Performance fee |
| Ongoing charges | - | Redeployment fee |
| Dividends | | Investment con |
| | | |

Wellington M.Fd.(IE) Cardinal Place, 80 Victoria Street, SW1E 5JL,

United Kingdom

Yes

0.00%

0.00%

https://www.wellingtonfunds.com

| Performance | 1M | 6M | YTD | 1Y | 2Y | 3Y | 5Y | Since start |
|------------------|--------|---------|---------|---------|---------|---------|---------|-------------|
| Performance | +2.29% | -4.90% | -4.89% | -1.08% | +7.89% | -35.64% | - | +7.36% |
| Performance p.a. | - | - | - | -1.07% | +3.86% | -13.66% | - | +1.49% |
| Sharpe ratio | 1.57 | -0.79 | -0.73 | -0.26 | 0.01 | -0.66 | - | -0.08 |
| Volatility | 17.78% | 16.75% | 16.86% | 18.53% | 23.43% | 26.40% | 0.00% | 27.81% |
| Worst month | - | -9.11% | -9.11% | -9.64% | -10.86% | -12.77% | -20.22% | -20.22% |
| Best month | - | 2.19% | 9.48% | 17.85% | 17.85% | 17.85% | 19.06% | 19.06% |
| Maximum loss | -5.03% | -12.78% | -12.78% | -21.43% | -22.69% | -49.25% | 0.00% | - |

Distribution permission

Austria, Germany, Switzerland

¹ Important note on update status: The displayed date refers exclusively to the calculation of the NAV.
2 The Mountain-View Data Fund Rating calculates a computative ranking for funds using yield, volatility and trend data. For more information visit MVD Funds Rating

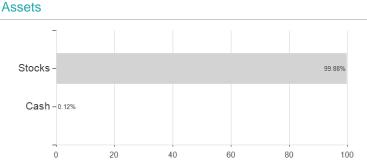
³ Displays the Ethical-Dynamical Ratio calculated according to standard criteria. The maximum value is 100. For more information visit EDA

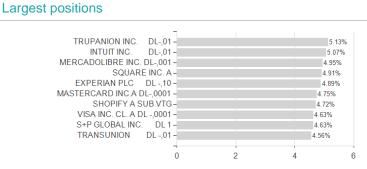




Wellington FinTech Fund D / IE00BDTMQ100 / A2N6C2 / Wellington M.Fd.(IE)







Countries Branches Currencies

