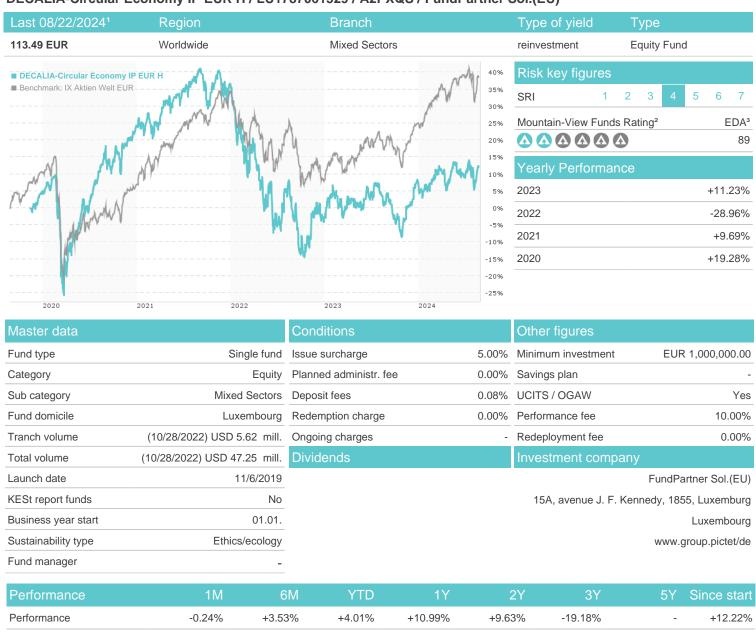




## DECALIA-Circular Economy IP EUR H / LU1787061529 / A2PXQS / FundPartner Sol.(EU)



Performance	1M	6M	YTD	1Y	2Y	3Y	5Y	Since start
Performance	-0.24%	+3.53%	+4.01%	+10.99%	+9.63%	-19.18%	-	+12.22%
Performance p.a.	-	-	-	+10.96%	+4.70%	-6.85%	-	+2.45%
Sharpe ratio	-0.36	0.29	0.23	0.58	0.07	-0.56	-	-0.06
Volatility	17.74%	12.45%	12.35%	12.84%	15.97%	18.45%	0.00%	19.58%
Worst month	-	-3.56%	-3.56%	-6.05%	-11.61%	-11.61%	-13.89%	-13.89%
Best month	-	3.25%	6.59%	8.88%	10.50%	11.62%	11.62%	11.62%
Maximum loss	-6.26%	-7.67%	-7.67%	-12.37%	-17.27%	-39.38%	0.00%	-

### Distribution permission

Germany, Switzerland

<sup>1</sup> Important note on update status: The displayed date refers exclusively to the calculation of the NAV.


<sup>2</sup> The Mountain-View Data Fund Rating calculates a computative ranking for funds using yield, volatility and trend data. For more information visit MVD Funds Rating

<sup>3</sup> Displays the Ethical-Dynamical Ratio calculated according to standard criteria. The maximum value is 100. For more information visit EDA

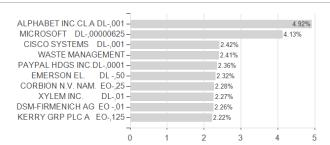




# DECALIA-Circular Economy IP EUR H / LU1787061529 / A2PXQS / FundPartner Sol.(EU)



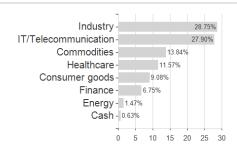
# Largest positions



**Branches** Countries Currencies



20



100

