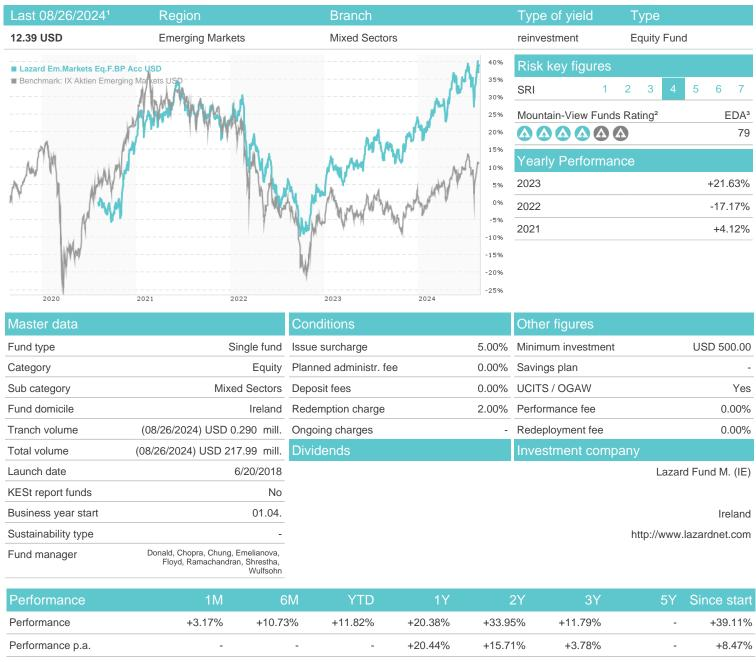




### Lazard Em.Markets Eq.F.BP Acc USD / IE00BD5TM289 / LAZ208 / Lazard Fund M. (IE)



Performance	1M	6M	YTD	1Y	2Y	3Y	5Y	Since start
Performance	+3.17%	+10.73%	+11.82%	+20.38%	+33.95%	+11.79%	-	+39.11%
Performance p.a.	-	-	-	+20.44%	+15.71%	+3.78%	-	+8.47%
Sharpe ratio	2.01	1.42	1.15	1.32	0.92	0.02	-	0.35
Volatility	20.34%	13.49%	13.23%	12.82%	13.34%	14.33%	0.00%	14.30%
Worst month	-	0.58%	-3.53%	-4.44%	-11.02%	-11.02%	0.00%	-11.02%
Best month	-	4.45%	4.45%	7.00%	13.99%	13.99%	0.00%	14.24%
Maximum loss	-6.13%	-8.84%	-8.84%	-8.84%	-12.79%	-30.64%	0.00%	-

## Distribution permission

Austria, Germany, Switzerland

<sup>1</sup> Important note on update status: The displayed date refers exclusively to the calculation of the NAV.
2 The Mountain-View Data Fund Rating calculates a computative ranking for funds using yield, volatility and trend data. For more information visit MVD Funds Rating







### Lazard Em.Markets Eq.F.BP Acc USD / IE00BD5TM289 / LAZ208 / Lazard Fund M. (IE)

3 Displays the Ethical-Dynamical Ratio calculated according to standard criteria. The maximum value is 100. For more information visit EDA

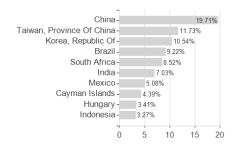
#### **Assessment Structure**

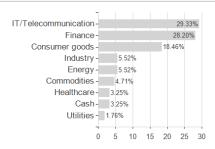


# Largest positions



Countries **Branches** Currencies





100

