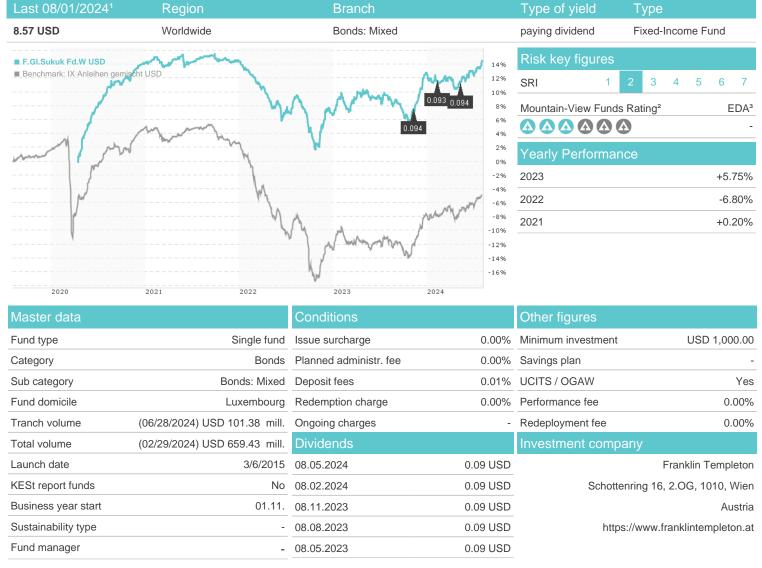




## F.GI.Sukuk Fd.W USD / LU1195185126 / A2JPP9 / Franklin Templeton



Performance	1M	6M	YTD	1Y	2Y	3Y	5Y	Since start
Performance	+1.90%	+1.88%	+1.53%	+4.64%	+5.16%	-0.34%	-	+14.57%
Performance p.a.	-	-	-	+4.63%	+2.54%	-0.11%	-	+3.21%
Sharpe ratio	8.66	0.06	-0.39	0.34	-0.33	-1.21	-	-0.15
Volatility	2.45%	2.62%	2.58%	2.97%	3.35%	3.11%	0.00%	2.92%
Worst month	-	-1.41%	-1.41%	-1.54%	-3.77%	-3.77%	-3.77%	-3.77%
Best month	-	1.30%	3.11%	3.24%	3.78%	3.78%	3.78%	3.78%
Maximum loss	-0.12%	-1.72%	-1.84%	-3.53%	-7.22%	-11.95%	0.00%	-

## Distribution permission

Luxembourg

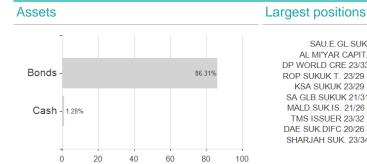
<sup>1</sup> Important note on update status: The displayed date refers exclusively to the calculation of the NAV.
2 The Mountain-View Data Fund Rating calculates a computative ranking for funds using yield, volatility and trend data. For more information visit MVD Funds Rating

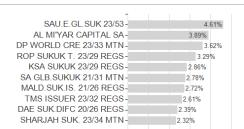
<sup>3</sup> Displays the Ethical-Dynamical Ratio calculated according to standard criteria. The maximum value is 100. For more information visit EDA



## F.GI.Sukuk Fd.W USD / LU1195185126 / A2JPP9 / Franklin Templeton

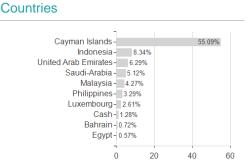
**Duration** 





3

Currencies





Bankschuldverschreibung - 0.65%

Issuer

