



T.Rowe P.F.S.Asia Credit B.F.A(USD) / LU1697875497 / A2JHT1 / T.Rowe Price M. (LU)

Last 09/30/2024 ¹	Region	Branch			Type of yield	Туре	
11.65 USD	Asia (excl. Japan)	Bonds: Mixed			reinvestment	Fixed-Incor	ne Fund
■ T.Rowe P.F.S.Asia Credit B. ■ Benchmark: IX Anleihen gem	SENT USB		Jan	10% 8% 6% 4% 2% 0% -2% -4% -6% -8% -10% -14% -16% -18%	Risk key figures SRI 1 Mountain-View Funds A A A A A Yearly Performar 2023 2022 2021 2020 2019	A	5 6 7 EDA ³ 76 +8.92% -15.06% -2.16% +8.00% +11.65%
Master data	2021 2022	Conditions	2024		Other figures		
Fund type	Single fun			5.00%			USD 1,000.00
Category	Bono		<u> </u>	0.00%	Savings plan		- 1,000.00
Sub category	Bonds: Mixe			0.02%	UCITS / OGAW		Yes
Fund domicile	Luxembour	·		0.00%	Performance fee		0.00%
Tranch volume	(09/30/2024) USD 0.028 mi			-	Redeployment fee		0.00%
Total volume	(09/30/2024) USD 29.77 mi				Investment comp	any	
Launch date	4/9/201	3				T.Rowe	Price M. (LU)
KESt report funds	Ye	S			100 East Pratt	Street, MD 212	202, Baltimore
Business year start	01.01.					United Sta	tes of America
Sustainability type		-				https://www.ti	oweprice.com
Fund manager	Sheldon Chan,Leonard Kwa	า					
Performance	1M	6M YTD	1Y		2Y 3Y	5Y	Since start
Performance	+1.84% +6	01% +7.18%	+13.99%	+20.2	3% -3.00%	+5.81%	+18.27%
Performance p.a.	-		+14.03%	+9.6	3% -1.01%	+1.14%	+2.71%
Sharpe ratio	9.98	3.04 2.15	3.05	1	.57 -0.98	-0.49	-0.15
Volatility	2.06% 3	01% 2.99%	3.52%	4.0	3% 4.42%	4.43%	4.06%
Worst month	1	54% -1.54%	-1.54%	-4.9	1% -4.91%	-8.36%	-8.36%
Best month	- 1	84% 2.94%	3.94%	6.1	4% 6.14%	6.14%	6.14%
Maximum loss	-0.17% -1	54% -1.81%	-1.81%	-4.8	4% -23.04%	-24.18%	-


Austria, Germany, Switzerland, Czech Republic

¹ Important note on update status: The displayed date refers exclusively to the calculation of the NAV.
2 The Mountain-View Data Fund Rating calculates a computative ranking for funds using yield, volatility and trend data. For more information visit MVD Funds Rating
3 Displays the Ethical-Dynamical Ratio calculated according to standard criteria. The maximum value is 100. For more information visit EDA

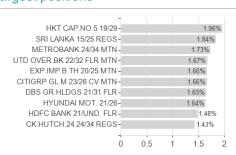


T.Rowe P.F.S.Asia Credit B.F.A(USD) / LU1697875497 / A2JHT1 / T.Rowe Price M. (LU)

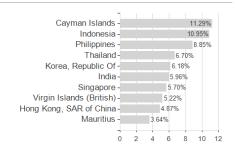
Assessment Structure



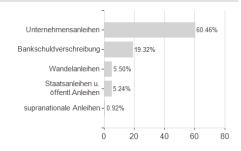
Largest positions



Countries



Issuer Duration Currencies



80

100

