



# Lazard Em.Markets Eq.F.A Dis EUR H / IE00BFX4HM42 / A2JCM8 / Lazard Fund M. (IE)

Last 10/02/2024 <sup>1</sup>	Region		Branch			Type of yield	Туре		
0.91 EUR	Emerging Markets		Mixed Sectors			paying dividend	Equity Fund	d	
■ Lazard Em.Markets Eq.F.A ■ Benchmark: IX Aktien Emerg		Mmy	0.0052 0.0247	0.0045	27.5% 25.0% 22.5% 20.0% 17.5% 15.0% 12.5% 10.0% 7.5% 5.0% 2.5% -0.0% -2.5% -10.0% 12.5% -10.0% -17.5% 15.0% -17.5% -25.0% -27.5% -20.0% -27.5% -20.0% -27.5% -20.0% -27.5% -20.0% -27.5% -20.0% -27.5% -20.0% -27.5% -20.0%	Risk key figures SRI 1  Mountain-View Func  A A A A  Yearly Performa 2023 2022 2021 2020 2019	Δ	5 6 7  EDA <sup>3</sup> 79  +19.66% -19.27% +3.76% -1.61% +13.85%	
Master data			Conditions			Other figures			
Fund type	Single fund		Issue surcharge 3.0		3.00%	Minimum investment	USD 250,000.00		
Category	Equity		Planned administr. fee 0.0		0.00%	Savings plan			
Sub category	Mixed Sectors		Deposit fees 0.00%		0.00%	UCITS / OGAW	OGAW Yes		
Fund domicile	Ireland		Redemption charge 2.00%		Performance fee 0		0.00%		
Tranch volume	(10/02/2024) USD 0.014 mill.		Ongoing charges -		Redeployment fee		0.00%		
Total volume	(10/02/2024) USD 229.	56 mill.	Dividends			Investment comp	oany		
Launch date	12/3	31/2017	02.04.2024		0.00 EUR		Lazar	d Fund M. (IE)	
KESt report funds	No		02.10.2023 0.02		0.02 EUR				
Business year start	01.04.				0.01 EUR	Irelar		Ireland	
Sustainability type	-		03.10.2022 0.03 EUR		http://www.lazardnet.com				
Fund manager	Donald, Chopra, Chung, Emelianova, Floyd, Ramachandran, Shrestha, Wulfsohn		01.04.2022 0.00 EU		0.00 EUR				
Performance	1M	6	M YTD	1Y	:	2Y 3Y	5Y	Since start	
Performance	+4.41%	+12.71	% +15.37%	+26.44%	+50.6	7% +11.04%	+28.46%	+27.36%	
Performance p.a.	-			+26.36%	+22.7	5% +3.55%	+5.13%	+4.24%	
Sharpe ratio	3.53	1.	61 1.28	1.73	1	.47 0.02	0.11	0.06	
Volatility	18.65%	14.75	5% 13.81%	13.40%	13.3	3% 14.53%	17.91%	17.29%	
Worst month	-	-0.80	9% -3.60%	-3.60%	-4.5	7% -11.26%	-19.89%	-19.89%	
Best month	-	4.96	6% 4.96%	6.84%	13.6	0% 13.60%	14.27%	14.27%	
Maximum loss	-3.25%	-8.84	-8.84%	-8.84%	-8.8	4% -31.81%	-37.85%	-	

Austria, Germany, Switzerland


<sup>1</sup> Important note on update status: The displayed date refers exclusively to the calculation of the NAV.
2 The Mountain-View Data Fund Rating calculates a computative ranking for funds using yield, volatility and trend data. For more information visit MVD Funds Rating
3 Displays the Ethical-Dynamical Ratio calculated according to standard criteria. The maximum value is 100. For more information visit EDA





## Lazard Em.Markets Eq.F.A Dis EUR H / IE00BFX4HM42 / A2JCM8 / Lazard Fund M. (IE)

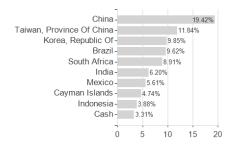
#### Assessment Structure



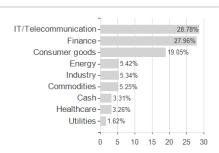
## Largest positions



Countries Branches Currencies



20



100

