



Germany

https://www.universal-investment.com

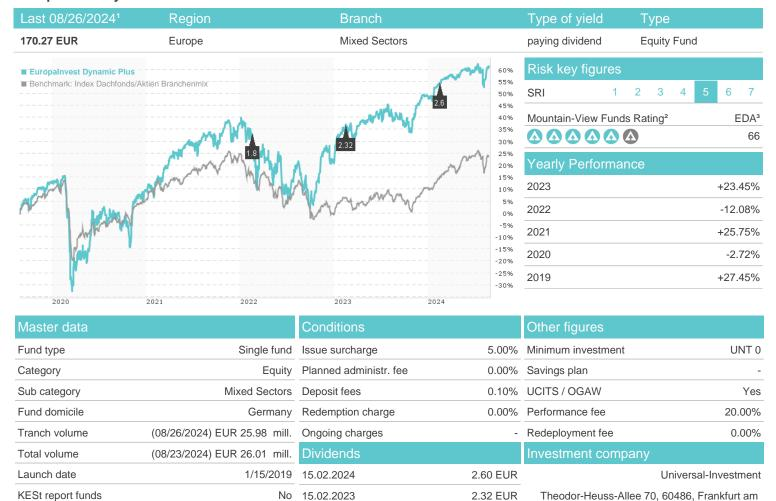
Europalnvest Dynamic Plus / DE000A2JQK35 / A2JQK3 / Universal-Investment

01.01.

15.02.2022

15.02.2021

17.02.2020



Performance	1M	6M	YTD	1Y	2Y	3Y	5Y	Since start
Performance	+1.00%	+3.50%	+7.92%	+14.21%	+41.28%	+22.07%	+62.04%	+82.62%
Performance p.a.	-	-	-	+14.25%	+18.83%	+6.87%	+10.12%	+11.32%
Sharpe ratio	0.66	0.49	1.23	1.24	1.14	0.18	0.30	0.36
Volatility	13.51%	7.33%	7.23%	8.66%	13.41%	18.64%	22.29%	21.55%
Worst month	-	-0.48%	-0.48%	-2.66%	-7.11%	-11.85%	-18.38%	-18.38%
Best month	-	2.14%	2.21%	8.11%	11.67%	11.67%	23.64%	23.64%
Maximum loss	-4.65%	-5.88%	-5.88%	-6.01%	-11.96%	-27.18%	-41.78%	-

1.80 EUR

1.50 EUR

1.88 EUR

Business year start

Sustainability type

Fund manager

Germany

¹ Important note on update status: The displayed date refers exclusively to the calculation of the NAV.
2 The Mountain-View Data Fund Rating calculates a computative ranking for funds using yield, volatility and trend data. For more information visit MVD Funds Rating

³ Displays the Ethical-Dynamical Ratio calculated according to standard criteria. The maximum value is 100. For more information visit EDA

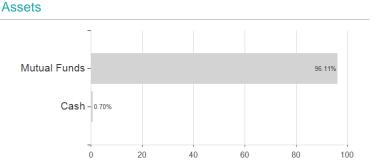




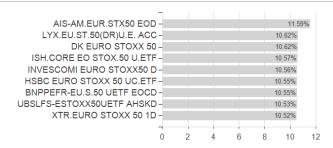
Europalnvest Dynamic Plus / DE000A2JQK35 / A2JQK3 / Universal-Investment

Assessment Structure





Largest positions



Countries Branches

