



Nordea 1 Balanced Income F.BC EUR / LU0841615197 / A2DKMW / Nordea Inv. Funds

Last 10/03/2024 ¹	Region	Branch			Type of yield	Туре	
115.17 EUR	Worldwide	Mixed Fund/Focus Bonds			reinvestment	Mixed Fund	d
■ Nordea 1 Balanced Income ■ Benchmark: IX Mischfonds a	Al Table			8 % 7 % 6 % 5 % 4 % 3 % 2 % 1 % 0 % -1 % -2 % -3 % -5 % -6 % -7 % -8 % -9 % -1 0 % -1 1 % -1 2 %	Risk key figures SRI 1 Mountain-View Funds A A A A A A Yearly Performan 2023 2022 2021 2020 2019	A	5 6 7 EDA ³ 79 +7.06% -13.76% +2.59% +3.51% +7.94%
2020	2021 2022	2023	2024				
Master data		Conditions			Other figures		
Fund type	Single fund	I Issue surcharge		1.00%	Minimum investment		UNT 0
Category	Mixed Fund	Planned administr. fee		0.00%	Savings plan		
Sub category	Mixed Fund/Focus Bonds	Deposit fees		0.00%	UCITS / OGAW		Yes
Fund domicile	Luxembourg	Redemption charge		0.00%	Performance fee		0.00%
Tranch volume	(10/03/2024) EUR 0.124 mill			-	Redeployment fee		0.00%
Total volume	(10/03/2024) EUR 435.28 mill				Investment compa	any	
Launch date	1/20/2017	, –				Nord	dea Inv. Funds
KESt report funds	No	_			562, Rue de l	Neudorf, 2017	, Luxembourg
Business year start	01.01	-					Luxembourg
Sustainability type Fund manager	Karsten Bierre, Caroline Henneberg & Søren Brogaard Loll	- 3				https://v	vww.nordea.lu
Performance	1M	6M YTD	1Y		2Y 3Y	5Y	Since start
Performance	+0.28% +2.5	34% +3.41%	+9.12%	+13.0	1% -3.76%	+1.70%	+8.24%
Performance p.a.	-		+9.10%	+6.30	0% -1.27%	+0.34%	+1.03%
Sharpe ratio	0.03	0.47 0.25	1.05	0.	.52 -0.71	-0.52	-0.47
Volatility	5.41% 5.	33% 5.15%	5.61%	5.93	3% 6.36%	5.58%	4.70%
Worst month	2.	71% -2.71%	-2.71%	-2.7	1% -4.88%	-4.88%	-4.88%
Best month	- 4.	02% 4.02%	4.02%	4.02		5.20%	5.20%
Maximum loss	-2.01% -2.	34% -3.28%	-3.28%	-4.19	9% -16.96%	-17.92%	

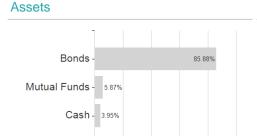
Austria, Germany, Switzerland, Luxembourg, Czech Republic

¹ Important note on update status: The displayed date refers exclusively to the calculation of the NAV.
2 The Mountain-View Data Fund Rating calculates a computative ranking for funds using yield, volatility and trend data. For more information visit MVD Funds Rating
3 Displays the Ethical-Dynamical Ratio calculated according to standard criteria. The maximum value is 100. For more information visit EDA



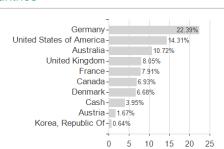
Nordea 1 Balanced Income F.BC EUR / LU0841615197 / A2DKMW / Nordea Inv. Funds

Assessment Structure

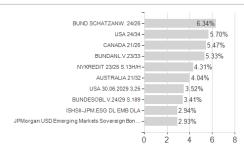


20

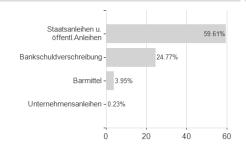
Countries



Largest positions



Issuer Duration Currencies



40

60

80

100

