



B.A.U.M. Fair Future Fonds B / DE000A2JF717 / A2JF71 / Universal-Investment

Last 11/04/2024 ¹	Region		Branch			Type of yield	Туре	
1141.85 EUR	Worldwide		Mixed Sectors			paying dividend	Equity Fund	d
■ B.A.U.M. Fair Future Fonds ■ Benchmark: IX Aktien Welt E	W & J W/I		20.85	Mary My My	45% 40% 35% 30% 25% 20% 15% 10% 5% -5% -10% -15% -20% -25%	Risk key figures SRI 1 Mountain-View Funds A A A A A A Yearly Performan 2023 2022 2021 2020 2019	A	5 6 7 EDA ³ 94 +8.98% -23.61% +15.04% +21.26% +18.59%
Master data	021 2022		Conditions	2024		Other figures		
Fund type	Single fund				3.00%	Minimum investment EUR 200,000.0		IR 200 000 00
Category	<u> </u>	Equity	Planned administr. fee		0.00%	Savings plan		-
Sub category	Mixed Sectors		Deposit fees 0.20%				Yes	
Fund domicile	Germany		Redemption charge 0.00%		Performance fee 15		15.00%	
Tranch volume	(11/04/2024) EUR 45.42 mill.		Ongoing charges -		Redeployment fee 0		0.00%	
Total volume	(11/04/2024) EUR 162.15 mill.		Dividends			Investment company		
Launch date	10/1/2018		16.10.2023	20.85 EUR		Universal-Investme Theodor-Heuss-Allee 70, 60486, Frankfurt a		sal-Investment
KESt report funds	No		15.10.2019	2.30 EUR				Frankfurt am Main
Business year start		01.09.						Germany
Sustainability type Fund manager	Ethics/	ecology				https://ww	w.universal-in	vestment.com
Performance	1M		M YTD	1Y		2Y 3Y	5Y	Since start
Performance	-6.69%	-8.85		+4.65%	+2.1		+12.06%	+16.63%
Performance p.a.		0.00		+4.66%	+1.0		+2.30%	+2.55%
Sharpe ratio	-5.41	-1.	55 -1.03	0.13		.16 -0.80	-0.05	-0.04
Volatility	10.88%	12.98		12.31%	13.1		16.00%	15.04%
Worst month	-	-7.72		-7.72%	-7.7		-11.11%	-11.11%
Best month	<u>-</u>	4.00		10.30%	10.3		11.23%	11.23%
Maximum loss	-7.01%	-12.73		-12.73%	-17.3		-31.70%	-
					0		0,0	

Distribution permission

Germany, Czech Republic

¹ Important note on update status: The displayed date refers exclusively to the calculation of the NAV.
2 The Mountain-View Data Fund Rating calculates a computative ranking for funds using yield, volatility and trend data. For more information visit MVD Funds Rating


³ Displays the Ethical-Dynamical Ratio calculated according to standard criteria. The maximum value is 100. For more information visit EDA






B.A.U.M. Fair Future Fonds B / DE000A2JF717 / A2JF71 / Universal-Investment

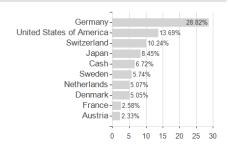
Assessment Structure



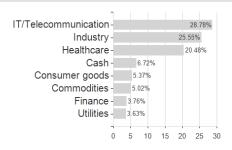
Largest positions



Countries Branches Currencies



20



100

