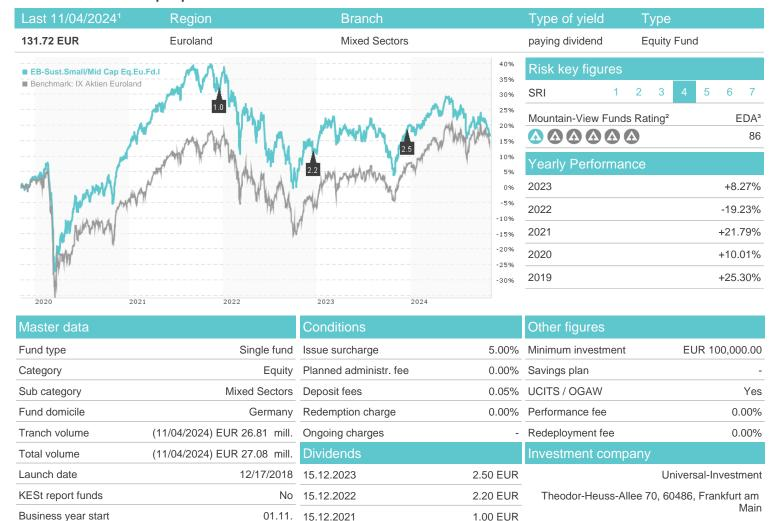




Germany

https://www.universal-investment.com

EB-Sust.Small/Mid Cap Eq.Eu.Fd.I / DE000A2JQKM5 / A2JQKM / Universal-Investment



| Performance | 1M | 6M | YTD | 1Y | 2Y | 3Y | 5Y | Since start |
|------------------|--------|---------|---------|---------|---------|---------|---------|-------------|
| Performance | -4.41% | -6.85% | -2.67% | +7.41% | +6.69% | -15.90% | +17.11% | +40.02% |
| Performance p.a. | - | - | - | +7.43% | +3.29% | -5.60% | +3.21% | +5.88% |
| Sharpe ratio | -5.34 | -1.31 | -0.55 | 0.38 | 0.02 | -0.53 | 0.01 | 0.17 |
| Volatility | 8.29% | 12.50% | 11.44% | 11.36% | 12.91% | 16.30% | 17.24% | 16.60% |
| Worst month | - | -4.65% | -4.65% | -4.65% | -7.07% | -10.81% | -16.04% | -16.04% |
| Best month | - | 3.06% | 3.70% | 9.84% | 9.84% | 9.84% | 14.74% | 14.74% |
| Maximum loss | -4.57% | -10.52% | -10.52% | -10.52% | -15.49% | -28.66% | -32.45% | - |

0.35 EUR

2.00 EUR

Distribution permission

Germany, Czech Republic

Sustainability type

Fund manager

Ethics/ecology

15.12.2020

16.12.2019

¹ Important note on update status: The displayed date refers exclusively to the calculation of the NAV.
2 The Mountain-View Data Fund Rating calculates a computative ranking for funds using yield, volatility and trend data. For more information visit MVD Funds Rating


³ Displays the Ethical-Dynamical Ratio calculated according to standard criteria. The maximum value is 100. For more information visit EDA



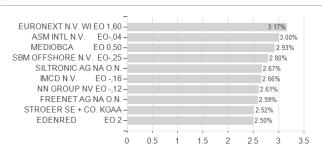


EB-Sust.Small/Mid Cap Eq.Eu.Fd.I / DE000A2JQKM5 / A2JQKM / Universal-Investment

Assessment Structure

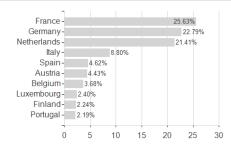


Largest positions

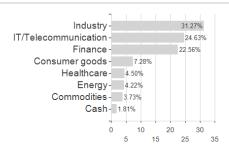


Currencies

Countries Branches



20



100

