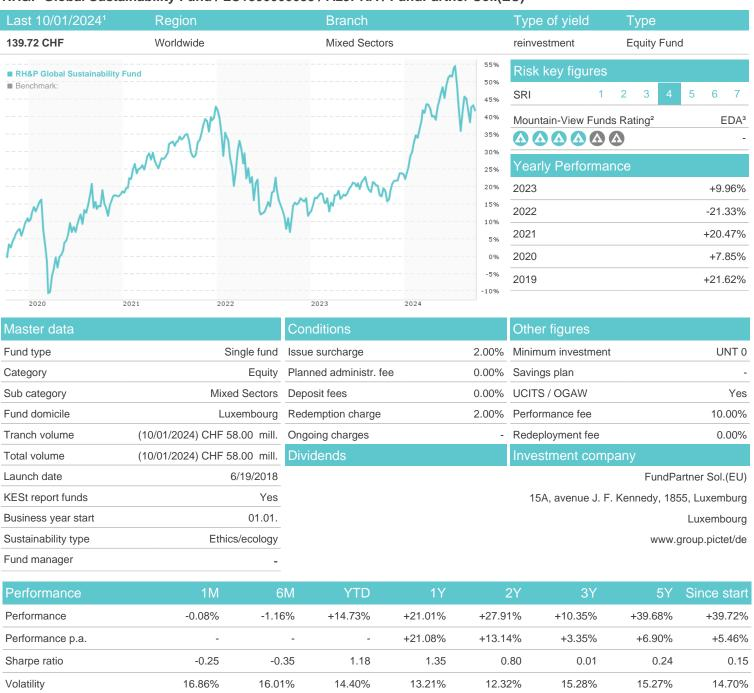




RH&P Global Sustainability Fund / LU1800000033 / A2JPKA / FundPartner Sol.(EU)



Performance	-0.08%	-1.16%	+14.73%	+21.01%	+27.91%	+10.35%	+39.68%	+39.72%
Performance p.a.	-	-	-	+21.08%	+13.14%	+3.35%	+6.90%	+5.46%
Sharpe ratio	-0.25	-0.35	1.18	1.35	0.80	0.01	0.24	0.15
Volatility	16.86%	16.01%	14.40%	13.21%	12.32%	15.28%	15.27%	14.70%
Worst month	-	-6.25%	-6.25%	-6.25%	-6.25%	-9.89%	-12.54%	-12.54%
Best month	-	5.90%	5.90%	5.90%	6.09%	6.09%	7.34%	7.34%
Maximum loss	-2.45%	-11.97%	-11.97%	-11.97%	-11.97%	-25.16%	-25.16%	-

Germany, Switzerland, Czech Republic

¹ Important note on update status: The displayed date refers exclusively to the calculation of the NAV.

² The Mountain-View Data Fund Rating calculates a computative ranking for funds using yield, volatility and trend data. For more information visit MVD Funds Rating

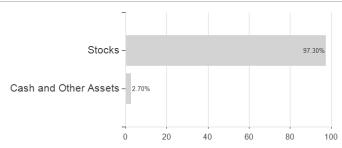
³ Displays the Ethical-Dynamical Ratio calculated according to standard criteria. The maximum value is 100. For more information visit EDA

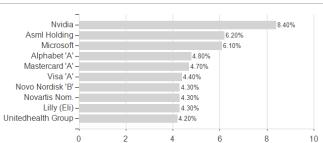


RH&P Global Sustainability Fund / LU1800000033 / A2JPKA / FundPartner Sol.(EU)









Countries Currencies **Branches**



