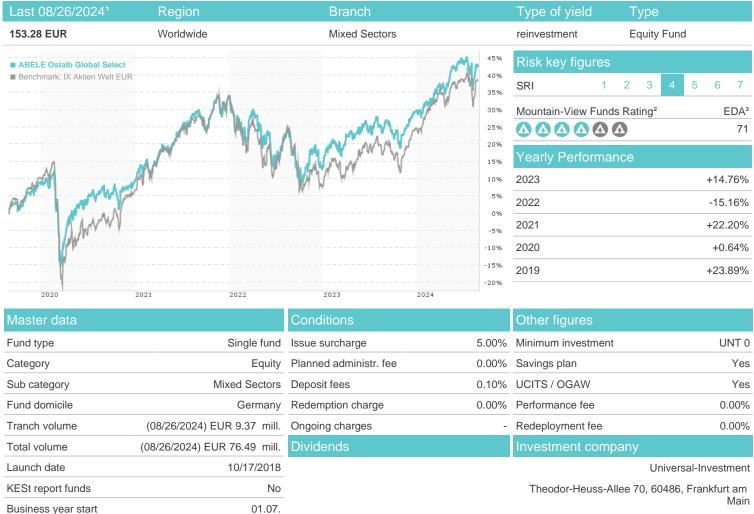




ABELE Ostalb Global Select / DE000A2JF8C6 / A2JF8C / Universal-Investment



odor-neuss-Allee	70,	00400,	Franklult am	
			Main	

Germany

https://www.universal-investment.com

Performance	1M	6M	YTD	1Y	2Y	3Y	5Y	Since start
Performance	+0.99%	+7.63%	+10.05%	+13.95%	+18.14%	+10.80%	+44.09%	+53.28%
Performance p.a.	-	-	-	+13.99%	+8.68%	+3.47%	+7.57%	+7.56%
Sharpe ratio	0.55	1.38	1.44	1.29	0.52	0.00	0.32	0.34
Volatility	15.79%	8.95%	8.59%	8.14%	9.95%	11.08%	12.50%	12.06%
Worst month	-	-0.48%	-0.48%	-2.55%	-7.15%	-7.20%	-7.99%	-7.99%
Best month	-	4.03%	4.03%	4.97%	5.39%	6.53%	7.62%	7.62%
Maximum loss	-5.48%	-6.57%	-6.57%	-6.57%	-9.81%	-18.74%	-24.62%	-

Germany

Sustainability type

Fund manager

¹ Important note on update status: The displayed date refers exclusively to the calculation of the NAV.
2 The Mountain-View Data Fund Rating calculates a computative ranking for funds using yield, volatility and trend data. For more information visit MVD Funds Rating

³ Displays the Ethical-Dynamical Ratio calculated according to standard criteria. The maximum value is 100. For more information visit EDA

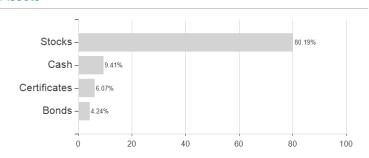


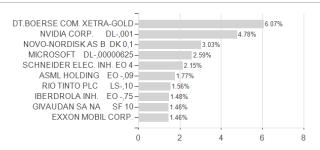
ABELE Ostalb Global Select / DE000A2JF8C6 / A2JF8C / Universal-Investment

Assessment Structure



Largest positions





Countries Branches Currencies

