



Bantleon Changing World PT EUR / LU1808872888 / A2JKY9 / BANTLEON Invest AG

Last 10/30/2024 ¹	Region	Branch			Type of yield	Type	
129.27 EUR	Worldwide	Mixed fund/flexible			reinvestment Mixed Fund		t l
■ Bantleon Changing World P ■ Benchmark: IX Mischfonds flex		2023	2024	28% 26% 24% 24% 20% 18% 16% 14% 10% 8% 6% 6% 6% 6% -2% -6% -6% -8% -8% -10% -10% -11% -14% -16%	Risk key figures SRI 1 Mountain-View Funds A A A A A Yearly Performan 2023 2022 2021 2020 2019	3	5 6 7 EDA ³ 82 +9.55% -14.26% +11.86% +10.33% +17.67%
Master data		Conditions			Other figures		
Fund type	Single fun	d Issue surcharge		4.20%	Minimum investment		UNT 0
Category	Mixed Fun	d Planned administr. fee		0.00%	Savings plan		-
Sub category	Mixed fund/flexibl	e Deposit fees	(0.00%	UCITS / OGAW		Yes
Fund domicile	Luxembour	g Redemption charge		0.10%	Performance fee		0.00%
Tranch volume	(10/30/2024) EUR 0.896 mil	. Ongoing charges		-	Redeployment fee		0.00%
Total volume	(10/30/2024) EUR 55.65 mil	Dividends			Investment compa	any	
Launch date	8/3/201	3				BANTLE	ON Invest AG
KESt report funds	Ye	S			An de	r Börse 7, 30°	159, Hannover
Business year start	01.12						Germany
Sustainability type		<u>-</u>				https://www.	bantleon.com/
Fund manager		- -					
Performance	1M	6M YTD	1Y	2	2Y 3Y	5Y	Since start
Performance	+0.27% +7	04% +9.08%	+19.87%	+17.19	9% +3.55%	+27.36%	+29.27%
Performance p.a.	-		+19.81%	+8.25	5% +1.17%	+4.95%	+4.20%
Sharpe ratio	0.06	1.72 1.34	2.79	0.	81 -0.24	0.20	0.12
Volatility	5.41% 6.	65% 6.00%	6.03%	6.47	7% 7.73%	9.72%	9.85%
Worst month	1.	04% -1.04%	-1.19%	-4.21	1% -5.26%	-8.68%	-8.68%
Best month	- 2	38% 4.18%	4.91%	4.91	1% 5.34%	6.04%	7.60%
Maximum loss	-1.46% -3	98% -3.98%	-3.98%	-6.07	7% -15.35%	-21.78%	-

Austria, Germany, Switzerland, Luxembourg, Czech Republic

¹ Important note on update status: The displayed date refers exclusively to the calculation of the NAV.
2 The Mountain-View Data Fund Rating calculates a computative ranking for funds using yield, volatility and trend data. For more information visit MVD Funds Rating

³ Displays the Ethical-Dynamical Ratio calculated according to standard criteria. The maximum value is 100. For more information visit EDA





Bantleon Changing World PT EUR / LU1808872888 / A2JKY9 / BANTLEON Invest AG

Investment strategy

The investment management team invests at least 25% of the subfund's assets in equities, either directly or via funds. The investment management team makes equity Investments primarily in companies that develop products or services to solve the challenges of a changing world and the structural trends driving change. In addition to equities, the sub-fund may also invest in other securities such as bonds and in other asset classes.

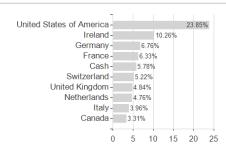
Investment goal

Bantleon Changing World is a mixed fund that invests primarily in equities and bonds. The investment objective is to achieve reasonable capital growth through a flexible asset allocation in equities and bonds, taking account of the opportunities and risks on the international capital markets.

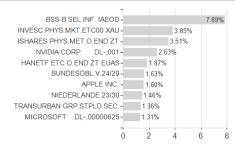




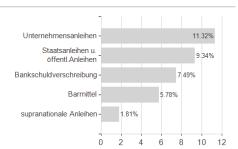




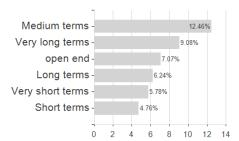
Largest positions



Issuer



Duration



Currencies

