



ACATIS AI US Equities - Anteilklasse X (TF) / DE000A2JF691 / A2JF69 / ACATIS Investment

Last 08/22/2024 ¹	Country	Country Branch				Type of yield Type			
131.80 USD	United States of America	United States of America Mixed Sector		i		paying dividend Equity Fund		d	
■ ACATIS AI US Equities - Antei ■ Benchmark: IX Aktien USA USC			1,98	2024	100% 90% 80% 70% 50% 40% 30% 20% 10% -10%	Risk key figures SRI 1 Mountain-View Fund A A A A A Yearly Performa 2023 2022 2021 2020 2019	2 3 4 ds Rating²	5 6 7 EDA ³ 69 +10.70% -40.55% +5.64% +52.40% +32.34%	
Master data	2021 2022	Condit		2024		Other figures			
Fund type	Single fur				5.00%	Minimum investmen	+	UNT 0	
Category	Single fund Issue surcharge Equity Planned administr				0.00%	Savings plan	· ·		
Sub category	Mixed Secto				0.10%			Yes	
Fund domicile	Germar		·		Performance fee		15.00%		
Tranch volume	(08/22/2024) USD 0.435 mi	I. Ongoing			-	Redeployment fee		0.00%	
Total volume	(08/22/2024) USD 14.01 mi	I. Divide	nds			Investment com	pany		
Launch date	5/15/201	8 15.07.20	024	1	.92 USD		ACAT	IS Investment	
KESt report funds	Ye	s 17.07.20	17.07.2023		1.98 USD Taunusanlage 18		18, 60325, Fran	3, 60325, Frankfurt am Main	
Business year start	01.0	S						Germany	
Sustainability type		-					https://	www.acatis.de	
Fund manager	ACATIS Investment								
Performance	1M	6M	YTD	1Y		2Y 3Y	5Y	Since start	
Performance	-0.38% +9	.56%	+11.08%	+21.18%	+19.2	0% -32.00%	+29.61%	+36.00%	
Performance p.a.	-	-	-	+21.12%	+9.1	6% -12.07%	+5.32%	+5.02%	
Sharpe ratio	-0.40	1.24	1.11	1.34	0	.30 -0.55	0.06	0.06	
Volatility	19.83% 13	.33%	12.94%	13.20%	18.6	9% 28.17%	28.50%	26.89%	
Worst month	3	.45%	-3.45%	-4.98%	-9.3	5% -21.05%	-21.05%	-21.05%	
Best month	- 4	.34%	7.40%	9.71%	9.7	1% 14.05%	19.37%	19.37%	
Maximum loss	-6.64% -8	.39%	-8.39%	-11.53%	-18.6	1% -55.46%	-55.46%	-	

Distribution permission

Austria, Germany, Switzerland

¹ Important note on update status: The displayed date refers exclusively to the calculation of the NAV.
2 The Mountain-View Data Fund Rating calculates a computative ranking for funds using yield, volatility and trend data. For more information visit MVD Funds Rating


³ Displays the Ethical-Dynamical Ratio calculated according to standard criteria. The maximum value is 100. For more information visit EDA





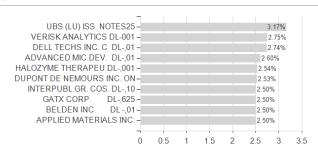
ACATIS AI US Equities - Anteilklasse X (TF) / DE000A2JF691 / A2JF69 / ACATIS Investment



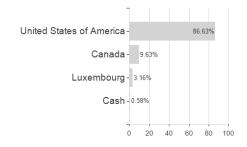


40

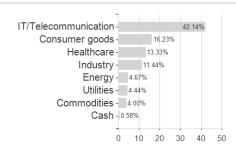
Largest positions



Countries Branches Currencies



20



100

