



ACATIS AI US Equities - Anteilklasse A / DE000A2JF683 / A2JF68 / ACATIS Investment

Last 08/22/2024 ¹	Country	Branch			Type of yield	Туре	
130.96 USD	United States of America	Mixed Sectors	3		paying dividend	Equity Fund	i
■ ACATIS AI US Equities - Ante ■ Benchmark: IX Aktien USA USI	// 25 // // // // // // // // // // // // //	1.97	2024	100% 90% 80% 70% 60% 50% 40% 30% 1.91 20% 10% -10% -20%	Risk key figures SRI 1 Mountain-View Funds A A A A A Yearly Performar 2023 2022 2021 2020 2019	A	5 6 7 EDA ³ 69 +10.55% -40.64% +5.42% +52.48% +32.17%
Master data	1011	Conditions	2027		Other figures		
Fund type	Single fun			5.00%	Minimum investment		UNT 0
Category	Equit)	0.00%	Savings plan		-
Sub category	Mixed Sector	s Deposit fees		0.10%	UCITS / OGAW		Yes
Fund domicile	German	y Redemption charge		0.00%	Performance fee		15.00%
Tranch volume	(08/22/2024) USD 13.58 mil	l. Ongoing charges		-	Redeployment fee		0.00%
Total volume	(08/22/2024) USD 14.01 mil	Dividends			Investment comp	any	
Launch date	5/15/201	8 15.07.2024	,	1.91 USD		ACAT	IS Investment
KESt report funds	Ye	s 17.07.2023	•	1.97 USD	Taunusanlage 1	8, 60325, Fran	kfurt am Main
Business year start	01.06	5 <u>.</u>					Germany
Sustainability type		-				https://v	www.acatis.de
Fund manager	ACATIS Investmen	t					
Performance	1M	6M YTD	1Y	2	2Y 3Y	5Y	Since start
Performance	-0.25% +9.	62% +11.09%	+21.14%	+18.99	9% -32.22%	+29.00%	+35.14%
Performance p.a.	-		+21.08%	+9.07	7% -12.16%	+5.22%	+4.92%
Sharpe ratio	-0.32	1.25 1.11	1.33	0.	.30 -0.56	0.06	0.05
Volatility	19.90% 13.	34% 12.94%	13.21%	18.69	9% 28.17%	28.52%	26.90%
Worst month	3.	47% -3.47%	-4.99%	-9.36	6% -21.06%	-21.06%	-21.06%
Best month	- 4.	31% 7.39%	9.70%	9.70	0% 14.03%	19.37%	19.37%
Maximum loss	-6.65% -8.	39% -8.39%	-11.55%	-18.63	3% -55.52%	-55.52%	-

Distribution permission

Austria, Germany, Switzerland

¹ Important note on update status: The displayed date refers exclusively to the calculation of the NAV.
2 The Mountain-View Data Fund Rating calculates a computative ranking for funds using yield, volatility and trend data. For more information visit MVD Funds Rating


³ Displays the Ethical-Dynamical Ratio calculated according to standard criteria. The maximum value is 100. For more information visit EDA





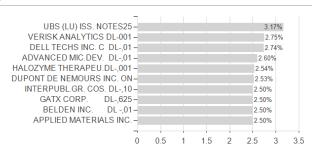
ACATIS AI US Equities - Anteilklasse A / DE000A2JF683 / A2JF68 / ACATIS Investment



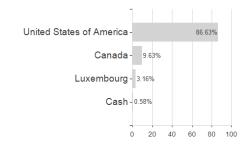


40

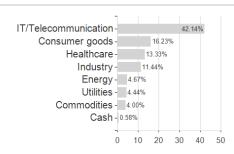
Largest positions



Countries Branches Currencies



20



100

