



Capitulum Weltzins-Invest Universal I / DE000A2H7NU1 / A2H7NU / Universal-Investment

Last 11/04/2024 ¹	Region		Branch			Type of yield	Туре	
81.10 EUR	Worldwide		Bonds: Mixed			paying dividend	Fixed-Incor	ne Fund
■ Capitulum Weltzins-Inve		/*\\\\\\\\\\\\\\\\\\\\\\\\\\\\\\\\\\\\	4.25	4.25	12% 10% 8% 6% 4% 2% 0% -2% -4% -6% -8% -10% -12% -14% -16%	Risk key figures SRI 1 Mountain-View Funds A A A A Yearly Performar 2023 2022 2021 2020 2019	A	5 6 7 EDA ³ 77 +5.50% -0.93% +6.02% -4.81% +10.10%
Master data	2022		ditions	J24		Other figures		
Fund type	Single f		surcharge		5.00%		EU	JR 100,000.00
Category			ned administr. fee		0.00%	Savings plan		-
Sub category	Bonds: Mi	xed Depo	sit fees		0.03%	UCITS / OGAW		Yes
Fund domicile	Germany		Redemption charge		0.00%	Performance fee	20.00%	
Tranch volume	(11/04/2024) EUR 216.63	mill. Ongo	oing charges		-	Redeployment fee		0.00%
Total volume	(11/04/2024) EUR 244.19	mill. Divid	dends			Investment comp	any	
Launch date	4/3/2	018 15.05	5.2024		4.25 EUR	Universal-Investm Theodor-Heuss-Allee 70, 60486, Frankfurt		sal-Investment
KESt report funds			5.2023		4.25 EUR			Frankfurt am Main
Business year start	01.04.		16.05.2022		5.00 EUR			Germany
Sustainability type	-		17.05.2021		5.35 EUR	https://www.universal-investment.com		
Fund manager	- 15.05.2020 7.24 EUR							
Performance	1M	6M	YTD	1Y		2Y 3Y	5Y	Since start
Performance	-0.99%	+1.23%	+4.34%	+5.48%	+8.5	9% +9.35%	+12.61%	+18.14%
Performance p.a.	-	-	-	+5.50%	+4.2	0% +3.02%	+2.40%	+2.58%
Sharpe ratio	-5.01	-0.17	0.60	0.65	0	.26 -0.01	-0.14	-0.10
Volatility	2.82%	3.46%	3.48%	3.76%	4.3	5% 4.99%	4.95%	4.84%
Worst month	-	-0.22%	-0.22%	-0.22%	-1.3	3% -2.76%	-7.73%	-7.73%
Best month	-	1.26%	1.65%	1.65%	2.4	4% 2.44%	2.56%	2.98%
Maximum loss	-1.21%	-1.44%	-1.44%	-1.85%	-3.1	5% -5.18%	-11.22%	-

Germany, Czech Republic

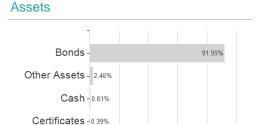
¹ Important note on update status: The displayed date refers exclusively to the calculation of the NAV.
2 The Mountain-View Data Fund Rating calculates a computative ranking for funds using yield, volatility and trend data. For more information visit MVD Funds Rating
3 Displays the Ethical-Dynamical Ratio calculated according to standard criteria. The maximum value is 100. For more information visit EDA



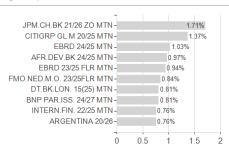


Capitulum Weltzins-Invest Universal I / DE000A2H7NU1 / A2H7NU / Universal-Investment

Assessment Structure



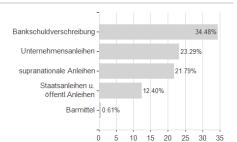
Largest positions



Countries



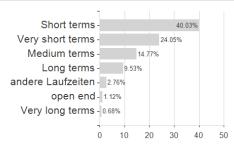
Issuer





80

100



Currencies

