



# LLB Aktien Dividendenperlen Global ESG (CHF) Klasse A / LI0291045842 / A14ZM9 / LLB Fund Services

Last 10/03/2024 <sup>1</sup>	Region		Branch			Type of yield	Туре	
192.12 CHF	Worldwide	Worldwide Mixed Sector		3		paying dividend Equity Fund		d
■-LLB Aktien Dividendenperler ■ Benchmark:	n Global ESG (CHF) Klasse A		//\/\ <sup>/^\\</sup> \/ <sup>\^</sup> \\ <sup>\^</sup> \\\\\\\\\\\\\\\\\	1.9	30% 25% 20% 15% 10% 5% 0% -5% -10% -15%	Risk key figures SRI 1  Mountain-View Fund  A A A A A  Yearly Performan 2023 2022 2021 2020 2019	<b>A</b>	5 6 7  EDA <sup>3</sup> 66  +3.67%  -2.82%  +22.41%  -8.00%  +14.18%
2020	2021 2022		2023	2024	-30%			114.1070
Master data			Conditions			Other figures		
Fund type	Sing	le fund	Issue surcharge		1.50%	Minimum investment		UNT 0
Category	Equity		Planned administr. fee 0.009		0.00%	Savings plan -		
Sub category	Mixed Sectors		Deposit fees	0.00%		UCITS / OGAW	Yes	
Fund domicile	Liechtenstein		Redemption charge 1		1.50%	Performance fee		0.00%
Tranch volume	(10/03/2024) CHF 25.38 mill.		Ongoing charges		-	Redeployment fee		0.00%
Total volume	(10/03/2024) CHF 203.	31 mill.	Dividends			Investment comp	any	
Launch date	9/3	0/2015	19.12.2023		4.90 CHF		LLB	Fund Services
KESt report funds			19.12.2022	3.80 CHF		Städtle 44 Postfach 384, 9490, Vaduz		
Business year start			20.12.2021		4.40 CHF			Liechtenstein
Sustainability type	Ethics/						ht	tps://www.llb.li
Fund manager	Manfred Jakob, Rene	Hensel						
Performance	1M	6	M YTD	1Y		2Y 3Y	5Y	Since start
Performance	+1.41%	-2.25	5% +10.95%	+11.71%	+20.7	4% +16.28%	+28.02%	+41.89%
Performance p.a.	-			+11.67%	+9.8	7% +5.16%	+5.06%	+5.41%
Sharpe ratio	1.39	-0.	62 1.03	0.77	0	.54 0.14	0.11	0.14
Volatility	11.02%	12.49	9% 11.27%	11.02%	12.3	1% 13.38%	17.10%	15.97%
Worst month	-	-3.28	3% -3.28%	-3.73%	-5.0	3% -9.84%	-12.51%	-12.51%
Best month	-	3.34	1% 7.03%	7.03%	10.3	6% 10.36%	11.44%	11.44%
Maximum loss	-2.26%	-11.23	3% -11.23%	-11.23%	-11.2	3% -17.97%	-34.80%	-

## Distribution permission

Austria, Germany, Switzerland

<sup>1</sup> Important note on update status: The displayed date refers exclusively to the calculation of the NAV.
2 The Mountain-View Data Fund Rating calculates a computative ranking for funds using yield, volatility and trend data. For more information visit MVD Funds Rating

<sup>3</sup> Displays the Ethical-Dynamical Ratio calculated according to standard criteria. The maximum value is 100. For more information visit EDA






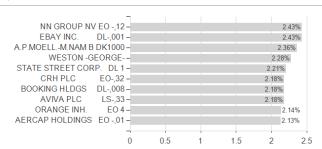
### LLB Aktien Dividendenperlen Global ESG (CHF) Klasse A / LI0291045842 / A14ZM9 / LLB Fund Services

100

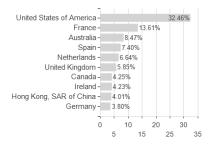
#### **Assessment Structure**



### Largest positions



**Branches** Countries Currencies



20

