



BGF Asian Growth Leaders F.A2 EUR H / LU1279613951 / A14YXX / BlackRock (LU)

Last 08/23/2024 ¹	Region	Branch			Type of yield	Туре	
11.84 EUR	Asia (excl. Japan)	Mixed Sectors			reinvestment	Equity Fund	d
■ BGF Asian Growth Leaders F ■ Benchmark: IX Aktien Asien oh		2023	2024	70% 65% 60% 55% 50% 45% 40% 35% 30% 25% 20% 15% 0% -5% -10% -15% -20%	Risk key figures SRI 1 Mountain-View Funda A A A A A Yearly Performan 2023 2022 2021 2020 2019	A	5 6 7 EDA ³ 72 -0.89% -27.17% -6.70% +27.36% +13.33%
Master data		Conditions			Other figures		
Fund type	Single fur	d Issue surcharge		5.00%	Minimum investment		USD 5,000.00
Category	Equi	y Planned administr. fee		0.00%	Savings plan		Yes
Sub category	Mixed Sector	s Deposit fees		0.45%	UCITS / OGAW		Yes
Fund domicile	Luxembou	g Redemption charge		0.00%	Performance fee		0.00%
Tranch volume		- Ongoing charges		-	Redeployment fee		0.00%
Total volume	(08/22/2024) USD 480.13 mi	II. Dividends			Investment comp	any	
Launch date	9/9/201	5				В	lackRock (LU)
KESt report funds	Ye	es .			35a Avenue JF	Kennedy, 185	55, Luxemburg
Business year start	01.0	9.					Luxembourg
Sustainability type		<u>-</u>				https://www.	blackrock.com
Fund manager	Stephen Andrews, Emily Dor	a					
D. of contract to the							
Performance	1M	6M YTD	1Y		2Y 3Y	5Y	Since start
Performance Performance	1M		1Y +7.34%	+3.1		5Y +2.87%	Since start +18.40%
	1M	6M YTD			4% -24.15%		
Performance	1M +0.17% +6	6M YTD .57% +6.09%	+7.34%	+3.14	4% -24.15%	+2.87%	+18.40%
Performance Performance p.a.	1M +0.17% +6 - -0.06	6M YTD .57% +6.09%	+7.34% +7.32%	+3.14	-24.15% -8.79% -12 -0.73	+2.87% +0.57%	+18.40%
Performance Performance p.a. Sharpe ratio	1M +0.17% +6 - -0.06 24.38% 15	6M YTD .57% +6.09% 0.63 0.39	+7.34% +7.32% 0.25	+3.14 +1.59	-24.15% -8.79% -12 -0.73 3% 16.87%	+2.87% +0.57% -0.16	+18.40% +1.90% -0.09
Performance Performance p.a. Sharpe ratio Volatility	1M +0.17% +6 - -0.06 24.38% 15 3	6M YTD .57% +6.09% 0.63 0.39 .97% 15.78%	+7.34% +7.32% 0.25 15.39%	+3.14 +1.55 -0 16.44	-24.15% -8.79% -12 -0.73 -3% 16.87% -11.44%	+2.87% +0.57% -0.16 18.92%	+18.40% +1.90% -0.09 17.28%

Austria, Germany, Switzerland, Luxembourg, Czech Republic


¹ Important note on update status: The displayed date refers exclusively to the calculation of the NAV.
2 The Mountain-View Data Fund Rating calculates a computative ranking for funds using yield, volatility and trend data. For more information visit MVD Funds Rating
3 Displays the Ethical-Dynamical Ratio calculated according to standard criteria. The maximum value is 100. For more information visit EDA



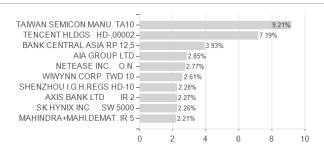


BGF Asian Growth Leaders F.A2 EUR H / LU1279613951 / A14YXX / BlackRock (LU)

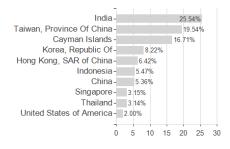
Assessment Structure



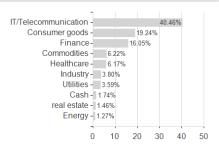
Largest positions



Countries Branches Currencies



20



100

