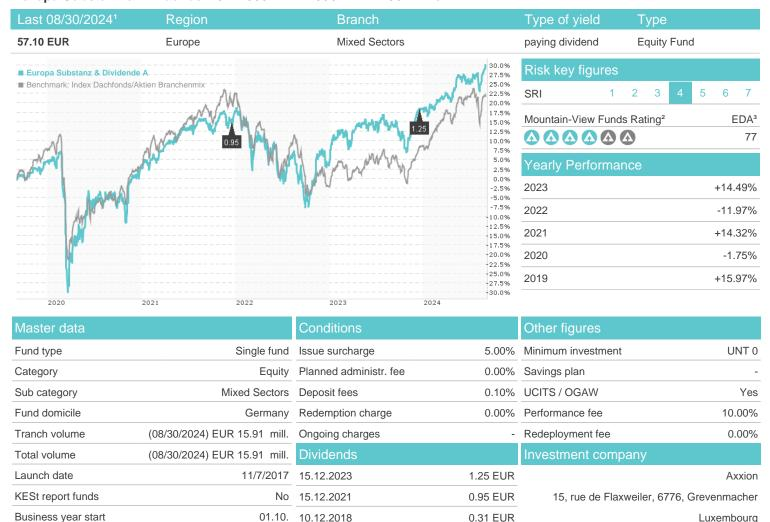




https://www.axxion.lu

Europa Substanz & Dividende A / DE000A2DW103 / A2DW10 / Axxion



Performance	1M	6M	YTD	1Y	2Y	3Y	5Y	Since start
Performance	+1.76%	+7.98%	+9.58%	+13.10%	+28.28%	+12.48%	+30.64%	+20.17%
Performance p.a.	-	-	-	+13.06%	+13.24%	+3.99%	+5.49%	+2.73%
Sharpe ratio	2.01	1.83	1.58	1.22	0.93	0.04	0.14	-0.06
Volatility	9.64%	7.13%	7.18%	7.89%	10.48%	12.04%	14.43%	13.17%
Worst month	-	-1.20%	-1.20%	-4.01%	-6.82%	-8.07%	-19.94%	-19.94%
Best month	-	2.62%	2.80%	6.92%	7.23%	7.23%	13.30%	13.30%
Maximum loss	-3.85%	-3.85%	-3.85%	-7.21%	-10.69%	-22.10%	-34.66%	-

0.09 EUR

02.01.2018

Distribution permission

Germany

Sustainability type

Fund manager

¹ Important note on update status: The displayed date refers exclusively to the calculation of the NAV.
2 The Mountain-View Data Fund Rating calculates a computative ranking for funds using yield, volatility and trend data. For more information visit MVD Funds Rating

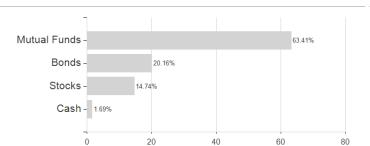
³ Displays the Ethical-Dynamical Ratio calculated according to standard criteria. The maximum value is 100. For more information visit EDA




Europa Substanz & Dividende A / DE000A2DW103 / A2DW10 / Axxion

Assessment Structure





Largest positions



Countries Branches

