



# Frankfurter Stiftungsfonds I / DE000A2DTMP1 / A2DTMP / Axxion

Last 11/08/2024 <sup>1</sup>	Region		Branch			Type of yield	Туре	
87342.21 EUR	Worldwide		Mixed fund/flex	ible		paying dividend	Mixed Fund	ı
■ Frankfurter Stiftungsfonds I ■ Benchmark: IX Mischfonds flexib		<b>1</b>		857.94 861.95	18% 16% 14% 12% 10% 8% 6% 4% 2% 0% -2% -4% -6% -8% -10% -12% -14% -16%	Risk key figures SRI 1  Mountain-View Funds A A A A A  Yearly Performan 2023 2022 2021 2020 2019		5 6 7  EDA <sup>3</sup> -0.04%  -1.46%  +10.28%  +3.95%  -0.38%
Master data			Conditions			Other figures		
Fund type	Single	fund	Issue surcharge		5.00%	Minimum investment		UNT 0
Category	Mixed I	Fund	Planned administr. fee		0.00%	Savings plan		-
Sub category	Mixed fund/flexible		Deposit fees	0.03%		UCITS / OGAW		Yes
Fund domicile	Germany		Redemption charge	0.00%		Performance fee		15.00%
Tranch volume	(11/08/2024) EUR 2.12 mill.		Ongoing charges	-		Redeployment fee		0.00%
Total volume	(11/08/2024) EUR 15.03	mill.	Dividends			Investment comp	any	
Launch date	9/1/2	2017	19.07.2024	861.9	95 EUR			Axxion
KESt report funds	Yes		02.04.2024 857.9		94 EUR	15, rue de Flax	weiler, 6776, 0	Grevenmacher
Business year start	01.01.		15.01.2024	822.25 EUR				Luxembourg
Sustainability type	-		02.10.2023	864.20 EUR			https://v	www.axxion.lu
Fund manager			24.07.2023	872.0	02 EUR			
Performance	1M	6	M YTD	1Y		2Y 3Y	5Y	Since start
Performance	+1.34%	+1.05	% +4.72%	+10.50%	+4.3	8% +0.76%	+18.82%	+13.48%
Performance p.a.	-			+10.47%	+2.1	7% +0.25%	+3.50%	+1.77%
Sharpe ratio	2.43	-0.	15 0.45	1.31	-0	.14 -0.43	0.07	-0.20
Volatility	5.73%	6.06	% 5.68%	5.72%	6.0	3% 6.42%	6.85%	6.25%
Worst month	-	-0.89	% -1.11%	-1.11%	-2.7	2% -4.42%	-10.38%	-10.38%
Best month		17/	0/ 2.000/	4.000/	4.0	00/ 4.000/	0.440/	C 440/
Destinonti	-	1.74	% 3.08%	4.06%	4.0	6% 4.06%	6.44%	6.44%

Austria, Germany, Switzerland

<sup>1</sup> Important note on update status: The displayed date refers exclusively to the calculation of the NAV.
2 The Mountain-View Data Fund Rating calculates a computative ranking for funds using yield, volatility and trend data. For more information visit MVD Funds Rating
3 Displays the Ethical-Dynamical Ratio calculated according to standard criteria. The maximum value is 100. For more information visit EDA



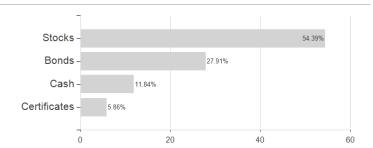


# Frankfurter Stiftungsfonds I / DE000A2DTMP1 / A2DTMP / Axxion

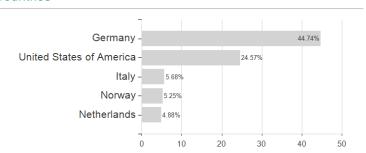
### Assessment Structure

#### 7 tooobonnont Otrabian

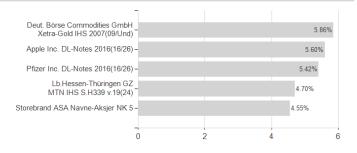
**Assets** 



### Countries



## Largest positions



### **Branches**

