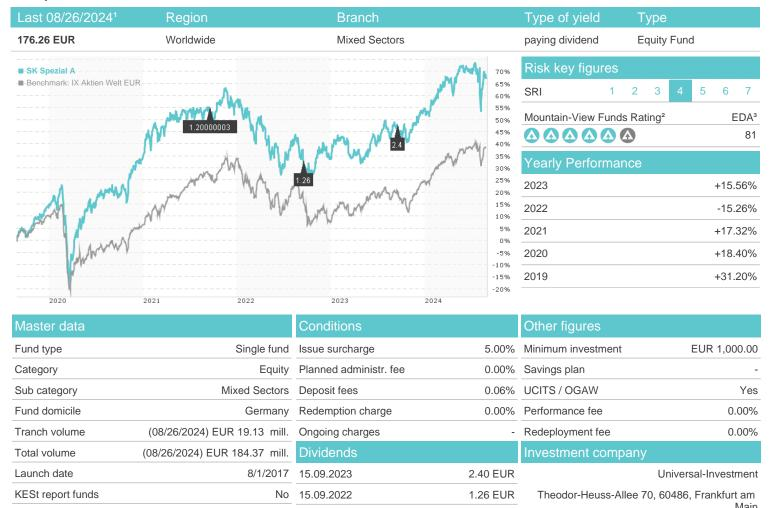




Germany

https://www.universal-investment.com

## SK Spezial A / DE000A2DR2P3 / A2DR2P / Universal-Investment



Performance	1M	6M	YTD	1Y	2Y	3Y	5Y	Since start
Performance	+0.04%	+3.38%	+8.17%	+14.42%	+19.81%	+9.88%	+68.46%	+84.41%
Performance p.a.	-	-	-	+14.46%	+9.44%	+3.19%	+10.98%	+9.06%
Sharpe ratio	-0.10	0.23	0.67	0.87	0.48	-0.03	0.47	0.37
Volatility	29.29%	14.85%	13.86%	12.59%	12.32%	13.15%	15.95%	14.82%
Worst month	-	-2.36%	-2.36%	-2.36%	-6.70%	-7.43%	-11.54%	-11.54%
Best month	-	3.83%	3.83%	5.54%	7.60%	8.51%	13.49%	13.49%
Maximum loss	-10.33%	-11.37%	-11.37%	-11.37%	-11.37%	-22.45%	-32.62%	-

1.20 EUR

0.40 EUR

0.35 EUR

Business year start

Sustainability type

Fund manager

Germany

01.08.

15.09.2021

15.09.2020

16.09.2019

<sup>1</sup> Important note on update status: The displayed date refers exclusively to the calculation of the NAV.
2 The Mountain-View Data Fund Rating calculates a computative ranking for funds using yield, volatility and trend data. For more information visit MVD Funds Rating


<sup>3</sup> Displays the Ethical-Dynamical Ratio calculated according to standard criteria. The maximum value is 100. For more information visit EDA






## SK Spezial A / DE000A2DR2P3 / A2DR2P / Universal-Investment

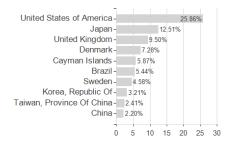
#### Assessment Structure



# Largest positions



Countries Branches Currencies



20



100

