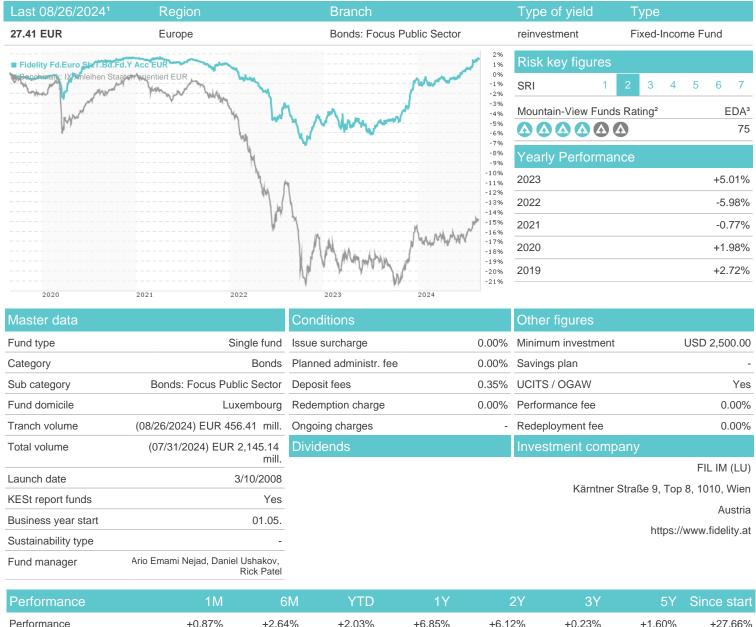




## Fidelity Fd.Euro Sh.T.Bd.Fd.Y Acc EUR / LU0346393704 / A0NFGJ / FIL IM (LU)



Performance	1M	6M	YTD	1Y	2Y	3Y	5Y	Since start
Performance	+0.87%	+2.64%	+2.03%	+6.85%	+6.12%	+0.23%	+1.60%	+27.66%
Performance p.a.	-	-	-	+6.87%	+3.01%	+0.08%	+0.32%	+1.49%
Sharpe ratio	4.44	1.27	-0.23	1.81	-0.20	-1.40	-1.58	-1.27
Volatility	1.63%	1.45%	1.66%	1.85%	2.60%	2.46%	2.03%	1.60%
Worst month	-	-0.81%	-0.81%	-0.81%	-1.81%	-2.89%	-2.89%	-2.89%
Best month	-	0.79%	2.16%	2.16%	2.16%	2.16%	2.16%	2.16%
Maximum loss	-0.20%	-0.61%	-0.87%	-0.87%	-3.02%	-8.41%	-8.73%	-

Austria, Germany, Switzerland, Luxembourg, Czech Republic

<sup>1</sup> Important note on update status: The displayed date refers exclusively to the calculation of the NAV.
2 The Mountain-View Data Fund Rating calculates a computative ranking for funds using yield, volatility and trend data. For more information visit MVD Funds Rating



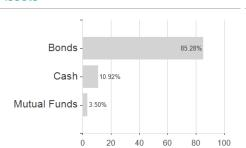


### Fidelity Fd.Euro Sh.T.Bd.Fd.Y Acc EUR / LU0346393704 / A0NFGJ / FIL IM (LU)

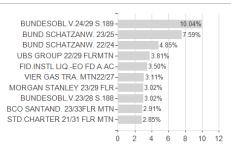
3 Displays the Ethical-Dynamical Ratio calculated according to standard criteria. The maximum value is 100. For more information visit EDA



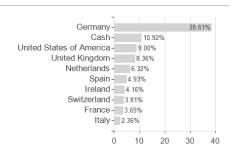




# Largest positions



## Countries



# Issuer Duration Currencies

