



# Fidelity Fd.Su.ClimateBd.Fd.Y EUR / LU0417496105 / A0RMUP / FIL IM (LU)

Last 11/08/20241	Region		Branch			Type of yield	Туре		
14.44 EUR	Worldwide	Worldwide		Bonds: Mixed		reinvestment	Fixed-Incor	Fixed-Income Fund	
■ Fidelity Fd.Su.Climate bd. ■ Benchmark: IX Anietial gem				Anny Market and	4% 2% 0% -2% -4% -6% -8% -10% -14% -16% -18% -20%	Risk key figures  SRI 1  Mountain-View Funds  A A A A A A  Yearly Performar  2023  2022  2021  2020  2019	<b>A</b>	5 6 7  EDA <sup>3</sup> 71  +6.08%  -18.18%  -2.34%  +5.57%  +8.15%	
2020 2	021 2022		2023 20	024					
Master data			Conditions			Other figures			
Fund type	Single	fund	Issue surcharge		0.00%	Minimum investment		USD 2,500.00	
Category	B	Bonds	Planned administr. fee		0.00%	Savings plan		-	
Sub category	Bonds: N		Deposit fees		0.00%	UCITS / OGAW		Yes	
Fund domicile	Luxemb		Redemption charge			Performance fee		0.00%	
Tranch volume	(11/08/2024) USD 1.88		Ongoing charges		-	Redeployment fee		0.00%	
Total volume	(10/31/2024) USD 232.01		Dividends			Investment comp	any		
Launch date	7/29/	2009						FIL IM (LU)	
KESt report funds		Yes				Kärntner	Straße 9, Top	8, 1010, Wien	
Business year start		1.05.						Austria	
Sustainability type		Cobil					https://	www.fidelity.at	
Fund manager Performance	Kris Atkinson, Shamil	Gonii 61	M YTD	1Y		2Y 3Y	5Y	Since start	
Performance	-0.41%	+3.59		+8.00%	+12.5		-8.78%	+44.40%	
Performance p.a.				+7.98%	+6.0		-1.82%	+2.43%	
Sharpe ratio	-1.87	0.9		1.00		.54 -1.22	-0.85	-0.14	
Volatility	4.18%	4.46		4.96%	5.6		5.71%	4.16%	
Worst month	-	-1.50		-2.20%	-2.6		-7.41%	-7.41%	
Best month		1.42		3.88%	3.9		4.91%	4.91%	
Maximum loss	-1.65%	-2.32		-3.17%	-6.5		-24.21%	4.31/0	
IVIAAIIIIUIII 1055	-1.00%	-2.32	/v -3.1770	-J. 1 <i>17</i> 0	-0.5	3 /0 <b>-</b> 23.23 <sup>7</sup> /0	-24.Z170		

Austria, Germany, Switzerland

<sup>1</sup> Important note on update status: The displayed date refers exclusively to the calculation of the NAV.
2 The Mountain-View Data Fund Rating calculates a computative ranking for funds using yield, volatility and trend data. For more information visit MVD Funds Rating
3 Displays the Ethical-Dynamical Ratio calculated according to standard criteria. The maximum value is 100. For more information visit EDA

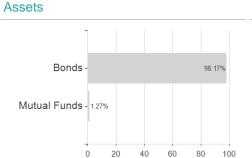




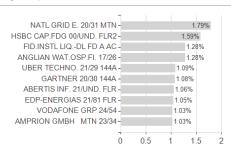
# Fidelity Fd.Su.ClimateBd.Fd.Y EUR / LU0417496105 / A0RMUP / FIL IM (LU)

### Assessment Structure

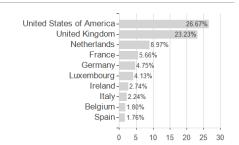
#### A33033IIICIT Ottubiare



# Largest positions



### Countries



# Issuer Duration Currencies

