



DWS Invest Multi Opport.LDMH / LU1230072123 / DWS2AD / DWS Investment SA

Last 09/17/2024 ¹	Region		Branch			-	Type of yield	Туре	
59.39 HKD	Worldwide		Mixed fund/flexi	ible		ŗ	paying dividend	Mixed Fund	I
■ DWS Invest Multi Opport.LDN ■ Benchmark: IX DF Mischfonds			2023	2024	22% 20% 0.5 16% 14% 12% 10% 6% 6% -2% -4% -6% -8% -10% -12% -14% -16% -18%		Risk key figures SRI 1 Mountain-View Funds A A A A A Yearly Performar 2023 2022 2021 2020 2019	Δ	5 6 7 EDA ³ 78 +8.32% -7.01% +13.02% -2.93% +15.33%
Master data			Conditions				Other figures		
Fund type	Sino	le fund	Issue surcharge		4.00%		Minimum investment		UNT (
Category	Mixed Fund		Planned administr. fee		0.00%	6 5	Savings plan		
Sub category	Mixed fund/flexible		Deposit fees		0.00%		UCITS / OGAW		Yes
Fund domicile	Luxembourg		Redemption charge		0.00%		Performance fee		0.00%
Tranch volume	(09/17/2024) EUR 19.32 mill.		Ongoing charges		-		Redeployment fee		0.00%
Total volume	(07/31/2024) EUR 280.2	1 mill.	Dividends			1	nvestment comp	any	
Launch date	5/2	2/2015	17.09.2024		0.50 HKI)		DWS I	nvestment SA
KESt report funds	No 01.01.		16.08.2024		0.50 HKD		Mainzer Landstraße 11-17, 60329, Frank		Frankfurt am Mair
Business year start			16.07.2024		0.50 HKD		German		
Sustainability type			18.06.2024		0.50 HKD		https://www.dws.		•
Fund manager	Thomas Graby, Henning Potstada		21.05.2024		0.50 HKD				
Performance	1M	6	M YTD	1Y		2	Y 3Y	5Y	Since star
Performance	+2.29%	+4.43	3% +7.12%	+9.62%	+17.	.31%	% +11.17%	+22.26%	+34.20%
Performance p.a.	-			+9.62%	+8.	.32%	% +3.59%	+4.10%	+3.81%
Sharpe ratio	8.16	0.	94 1.26	1.18		0.8	8 0.02	0.09	0.00
Volatility	3.61%	5.87	7% 5.33%	5.20%	5.	.51%	% 6.12%	6.67%	5.74%
Worst month	-	-1.25	5% -1.25%	-2.07%	-4.	.50%	% -4.59%	-11.18%	-11.18%
Best month	-	- 3.07		3.07% 3.93%		.21%	% 5.21%	5.95%	5.95%
Maximum loss	-0.47%	-0.47% -3.74		-4.10%		.83%	% -12.16%	-20.86%	

Austria, Germany, Switzerland, Czech Republic

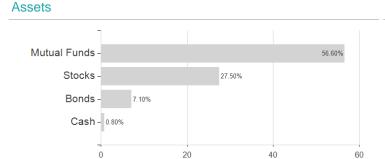
¹ Important note on update status: The displayed date refers exclusively to the calculation of the NAV.
2 The Mountain-View Data Fund Rating calculates a computative ranking for funds using yield, volatility and trend data. For more information visit MVD Funds Rating
3 Displays the Ethical-Dynamical Ratio calculated according to standard criteria. The maximum value is 100. For more information visit EDA



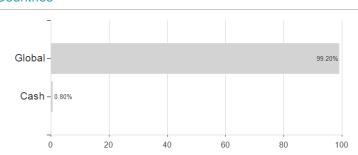


DWS Invest Multi Opport.LDMH / LU1230072123 / DWS2AD / DWS Investment SA

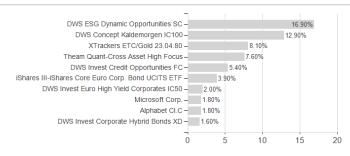
Assessment Structure



Countries



Largest positions



Currencies

