



Nordlux Pro - StiftungsPartner A / LU1297767904 / A14038 / Universal-Inv. (LU)

Last 11/04/2024 ¹	Region	Branch			Type of yield	Туре	
94.08 EUR	Worldwide	Mixed Fund/Focus Bonds			paying dividend Mixed Fund		
■ Nordlux Pro - StiftungsP ■ Benchmark: IX Mischfonds		2.25		7% 6% 5% 49% 3% 2% 19% -1% -2% -3% -4% -5% -6% -7% -8% -9% -11% -11% -12%	Risk key figures SRI Mountain-View Funds A A A A A Yearly Performan 2023 2022 2021 2020 2019	2	5 6 7 EDA ³ 82 +9.00% -15.84% +6.41% -0.75% +8.76%
Master data		Conditions			Other figures		
Fund type	Single fund	Issue surcharge	3.	.00%	Minimum investment		UNT 0
Category	Mixed Fund	Planned administr. fee	0.	.00%	Savings plan		Yes
Sub category	Mixed Fund/Focus Bonds	Deposit fees	0.	.04%	UCITS / OGAW		Yes
Fund domicile	Luxembourg	Redemption charge	0.	.00%	Performance fee		0.00%
Tranch volume	(11/04/2024) EUR 115.99 mill.			-	Redeployment fee		0.00%
Total volume	(11/04/2024) EUR 115.99 mill.	Dividends			Investment compa	any	
Launch date	11/2/2015	15.11.2023	3.25				ersal-Inv. (LU)
KESt report funds	No	15.11.2022	2.25		15, rue de Flax	weiler, 6776, 0	
Business year start	01.10.	15.11.2021	2.25		Luxembourg https://www.universal-investment.com		
Sustainability type	- Nordlux Vermögensmanagement	16.11.2020	2.25		https://ww	w.unıversal-in	vestment.com
Fund manager	S.A.	15.11.2019	2.25	EUR			
Performance	1M 6	SM YTD	1Y	2	2Y 3Y	5Y	Since start
Performance	-0.24% +2.4	6% +5.41%	+11.20%	+15.4	1% -3.37%	+3.03%	+14.37%
Performance p.a.	-		+11.23%	+7.42	2% -1.14%	+0.60%	+1.50%
Sharpe ratio	-1.81 0	.38 0.71	1.76	0.	.89 -0.75	-0.43	-0.32
Volatility	3.27% 5.0	4% 4.79%	4.64%	4.87	7% 5.64%	5.72%	4.97%
Worst month	0.6	1% -1.95%	-1.95%	-3.23	3% -4.74%	-6.59%	-6.59%
Best month	- 1.6.	2% 3.04%	3.45%	3.4	5% 5.48%	5.48%	5.48%
Maximum loss	-1.13% -3.5	5% -3.55%	-3.55%	-3.8	1% -18.00%	-18.00%	-

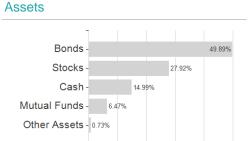
Germany, Luxembourg

¹ Important note on update status: The displayed date refers exclusively to the calculation of the NAV.
2 The Mountain-View Data Fund Rating calculates a computative ranking for funds using yield, volatility and trend data. For more information visit MVD Funds Rating
3 Displays the Ethical-Dynamical Ratio calculated according to standard criteria. The maximum value is 100. For more information visit EDA



Nordlux Pro - StiftungsPartner A / LU1297767904 / A14038 / Universal-Inv. (LU)

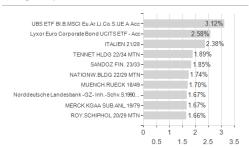
Assessment Structure



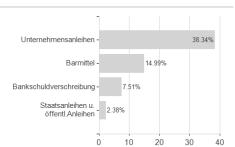
Countries



Largest positions



Issuer

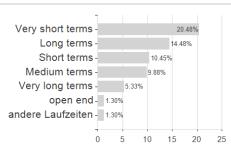


30

40

50





Currencies

