



J. Henderson H. Fd. Resp. R. Fd. A2 / LU1120392870 / A12DP5 / Janus Henderson Inv.


Last 11/08/20241	Region		Branch			Type of yield	Туре	
142.85 USD	Worldwide		Mixed Sectors			reinvestment	Equity Fund	d
■ J. Henderson H. Fd. Resp. R. F Benchmark: IX Aktien Welt USD	2022	MW W	2023 2	M 1024	70% 60% 50% 40% 30% 20% 10% -10% -20% -30% -40%	Risk key figures SRI 1 Mountain-View Funds A A A A A Yearly Performan 2023 2022 2021 2020 2019	A	5 6 7 EDA ³ 82 +2.45% -10.53% +20.59% +15.33% +15.48%
Master data			Conditions			Other figures		
Fund type	Singl	e fund	Issue surcharge		5.00%	Minimum investment		USD 2,500.00
Category		Equity	Planned administr. fee		0.00%	Savings plan		-
Sub category	Mixed S	ectors	Deposit fees		0.65%	UCITS / OGAW		Yes
Fund domicile	Luxen	nbourg	Redemption charge		1.00%	Performance fee		10.00%
Tranch volume	(11/08/2024) USD 0.13	4 mill.	Ongoing charges		-	Redeployment fee		0.00%
Total volume	(09/30/2024) USD 22.5	3 mill.	Dividends			Investment comp	any	
Launch date	1/28	3/2015					Janus H	lenderson Inv.
KESt report funds		Yes				201 Bisho	psgate, EC2N	1 3AE, London
Business year start		01.07.					Uı	nited Kingdom
Sustainability type	Ethics/e	cology					www.janushe	enderson.com/
Fund manager	Tal Lon							
Performance	1M	6	M YTD	1Y		2Y 3Y	5Y	Since start
Performance	-0.93%	-3.28	% +3.35%	+17.86%	+10.2	2% -4.16%	+39.24%	+42.85%
Performance p.a.	-			+17.81%	+4.9	8% -1.41%	+6.84%	+3.71%
Sharpe ratio	-0.70	-0.4	46 0.05	0.74	0	.10 -0.19	0.15	0.03
Volatility	19.26%	20.54	% 19.68%	20.00%	20.1	0% 23.66%	25.01%	21.84%
Worst month	-	-7.52	% -7.52%	-7.52%	-7.5	2% -20.00%	-20.00%	-20.00%
Best month	-	6.93	% 7.16%	8.11%	9.1	4% 11.70%	19.06%	19.06%
Maximum loss	-5.67%	-16.99	% -16.99%	-16.99%	-21.8	0% -33.83%	-42.25%	-

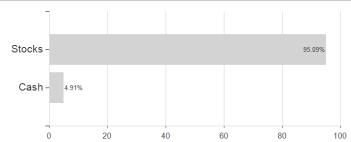
Austria, Germany, Switzerland, Czech Republic

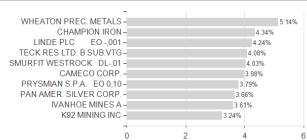
¹ Important note on update status: The displayed date refers exclusively to the calculation of the NAV.
2 The Mountain-View Data Fund Rating calculates a computative ranking for funds using yield, volatility and trend data. For more information visit MVD Funds Rating
3 Displays the Ethical-Dynamical Ratio calculated according to standard criteria. The maximum value is 100. For more information visit EDA



J. Henderson H. Fd. Resp. R. Fd. A2 / LU1120392870 / A12DP5 / Janus Henderson Inv.







Branches Currencies Countries

