



BEKB Obligationen Gl.Unternehm.IT H / CH0291177118 / A2N54R / Swisscanto Fondsl.

Last 10/31/2024 ¹	Region		Branch			Type of yield	Туре	
85.75 CHF	Worldwide		Corporate Bond	S		reinvestment	Fixed-Incor	ne Fund
■ BEKB Obligation an Gronter Benchmark: IX Anleinen Unter	0.925		0.901 0.812	AMMAN MARINE	6% 4% 2% 0% -2% -4% -6% -6% -10% -12% -14% -16% -18%	Risk key figures SRI 1 Mountain-View Fund A A A A A Yearly Performa 2023 2022 2021 2020 2019	Δ	5 6 7 EDA ³ 73 +4.15% -18.49% -2.86% +5.54% +7.36%
Master data			Conditions			Other figures		
Fund type	Single	fund	Issue surcharge		1.50%	Minimum investment		UNT 0
Category	Bonds		Planned administr. fee 0.000		0.00%	Savings plan		-
Sub category	Corporate Bonds		Deposit fees 0.00%		0.00%	UCITS / OGAW -		
Fund domicile	Switzerland		Redemption charge 0.50%		0.50%	Performance fee		0.00%
Tranch volume	(10/31/2024) CHF 7.52 mill.		Ongoing charges		-	Redeployment fee		0.00%
Total volume	(10/30/2024) CHF 197.29	mill.	Dividends			Investment comp	oany	
Launch date	1/6/	2016	05.12.2023	0	.81 CHF		Swiss	scanto Fondsl.
KESt report funds	No		06.12.2022 0.90		.90 CHF	Ва	hnhofstraße 9,	8001, Zürich
Business year start	01.09.		07.12.2021 0.93		.93 CHF			Switzerland
Sustainability type			08.12.2020	0).94 CHF		https://www.	swisscanto.ch
Fund manager	Berner Kantonalban	k AG	03.12.2019	0).99 CHF			
Performance	1M	6	M YTD	1Y	2	2Y 3Y	5Y	Since start
Performance		10.65	% -0.46%	+7.02%	+5.93	3% -15.65%	-13.62%	-7.72%
Performance p.a.	-2.00%	+2.65						
i oriorinarioo p.a.	-2.00%	+2.00		+7.00%	+2.92	2% -5.51%	-2.88%	-0.91%
Sharpe ratio				+7.00%		2% -5.51% .03 -1.51	-2.88% -1.09	-0.91%
· · · · · · · · · · · · · · · · · · ·	-		57 -0.85			.03 -1.51		
Sharpe ratio	-6.59	0.	57 -0.85 % 4.24%	0.85	-0		-1.09	-0.89
Sharpe ratio Volatility	-6.59 3.68%	0. 3.97	57 -0.85 % 4.24% % -2.20%	0.85 4.65%	-0. 5.19	03 -1.51 9% 5.68% 2% -4.62%	-1.09 5.46%	-0.89 4.44%

Switzerland

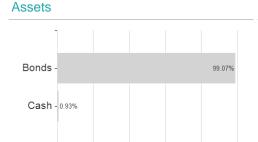
¹ Important note on update status: The displayed date refers exclusively to the calculation of the NAV.
2 The Mountain-View Data Fund Rating calculates a computative ranking for funds using yield, volatility and trend data. For more information visit MVD Funds Rating
3 Displays the Ethical-Dynamical Ratio calculated according to standard criteria. The maximum value is 100. For more information visit EDA



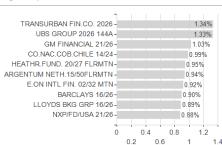


BEKB Obligationen Gl.Unternehm.IT H / CH0291177118 / A2N54R / Swisscanto Fondsl.

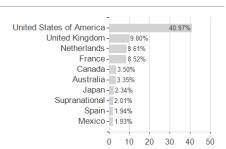
Assessment Structure



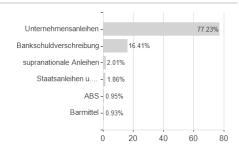
Largest positions



Countries

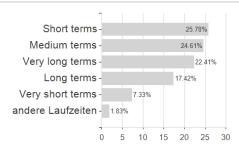


Issuer



Duration

100



Currencies

