



# BKC Aktienfonds - Anteilklasse I / DE000A1111H6 / A1111H / Universal-Investment

Last 10/01/2024 <sup>1</sup>	Region	Branch		Type of yield Ty	/pe	
178.78 EUR	Worldwide	Mixed Sectors		paying dividend Equity Fund		
■ BKC Aktienfonds - Anteilkla ■ Benchmark: IX Aktien Welt Et		1.62	40% 35% 30% 25% 20% 15% 10% 5% 0% -5% -10% -15% -20% -25%	Risk key figures  SRI 1 2  Mountain-View Funds Rati  AAAAA  Yearly Performance  2023  2022  2021  2020  2019	3 4 5 6 7  ing² EDA³  81  +15.95%  -16.63%  +34.80%  -13.13%	
2020	2021 2022	2023	2024			
Master data		Conditions		Other figures		
Fund type	Single fund	Issue surcharge	2.00%	Minimum investment	UNT 0	
Category	Equity	Planned administr. fee	0.00%	Savings plan	Yes	
Sub category	Mixed Sectors	Deposit fees	0.10%	UCITS / OGAW	Yes	
Fund domicile	Germany	Redemption charge	0.00%	Performance fee	0.00%	
Tranch volume	(10/01/2024) EUR 31.87 mill.	Ongoing charges	-	Redeployment fee	0.00%	
Total volume	(10/01/2024) EUR 53.68 mill.	Dividends		Investment company		
Launch date	date 10/6/2014		15.02.2024 1.81 EUR		Universal-Investmen	
KESt report funds No		15.02.2023 1.62 EUR		Theodor-Heuss-Allee 70, 60486, Frankfurt am		
Business year start	tusiness year start 01.01.		1.26 EUR	Ma Germar		
Sustainability type -		15.02.2021 1.37 EU				
Fund manager	nd manager		2 00 FUR	https://www.universal-investment.com		

Performance	1M	6M	YTD	1Y	2Y	3Y	5Y	Since start
Performance	-0.05%	+6.07%	+17.20%	+26.63%	+34.77%	+26.29%	+41.16%	+108.05%
Performance p.a.	-	-	-	+26.63%	+16.14%	+8.08%	+7.13%	+7.61%
Sharpe ratio	-0.33	0.88	2.12	2.54	1.25	0.40	0.26	0.33
Volatility	11.93%	10.47%	9.59%	9.24%	10.28%	12.17%	14.72%	13.28%
Worst month	-	-2.25%	-2.25%	-2.25%	-5.70%	-7.26%	-19.35%	-19.35%
Best month	-	3.31%	5.44%	5.44%	5.44%	9.96%	9.96%	9.96%
Maximum loss	-4.27%	-6.65%	-6.65%	-6.65%	-6.65%	-19.21%	-36.50%	-

2.00 EUR

Germany, Czech Republic

Fund manager

- 17.02.2020


<sup>1</sup> Important note on update status: The displayed date refers exclusively to the calculation of the NAV.
2 The Mountain-View Data Fund Rating calculates a computative ranking for funds using yield, volatility and trend data. For more information visit MVD Funds Rating
3 Displays the Ethical-Dynamical Ratio calculated according to standard criteria. The maximum value is 100. For more information visit EDA



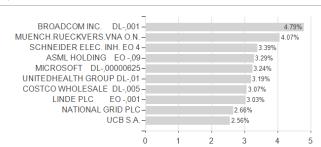


# BKC Aktienfonds - Anteilklasse I / DE000A1111H6 / A1111H / Universal-Investment

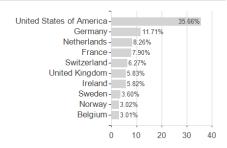
#### Assessment Structure



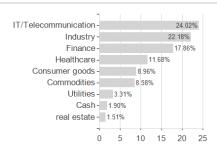
# Largest positions



Countries Branches Currencies



20



100

