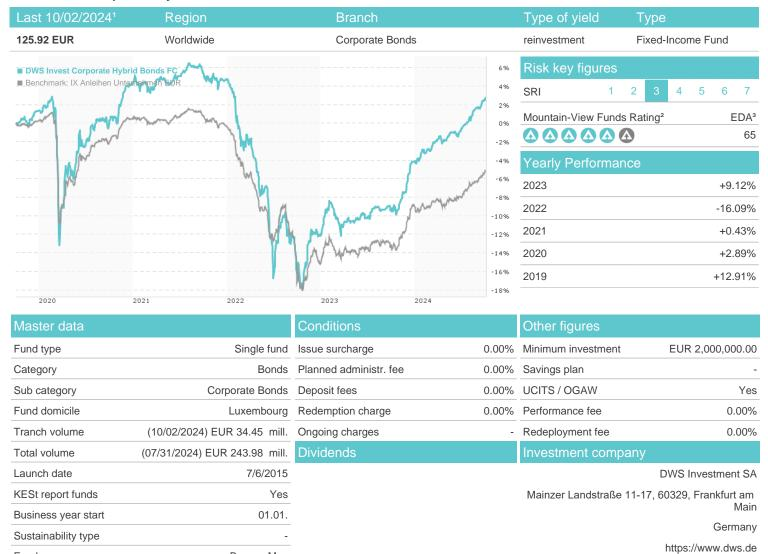




DWS Invest Corporate Hybrid Bonds FC / LU1245923302 / DWS2AR / DWS Investment SA



Performance	1M	6M	YTD	1Y	2Y	3Y	5Y	Since start
Performance	+0.99%	+4.49%	+7.15%	+13.07%	+22.51%	-2.43%	+2.59%	+25.92%
Performance p.a.	-	-	-	+13.04%	+10.69%	-0.82%	+0.51%	+2.52%
Sharpe ratio	7.09	4.04	4.33	5.07	2.34	-0.89	-0.56	-0.17
Volatility	1.35%	1.46%	1.48%	1.94%	3.19%	4.56%	4.91%	4.33%
Worst month	-	-0.04%	-0.18%	-0.18%	-0.84%	-10.59%	-10.59%	-10.59%
Best month	-	1.32%	2.93%	2.93%	4.15%	7.19%	7.19%	7.19%
Maximum loss	-0.18%	-0.83%	-0.83%	-1.08%	-4.10%	-22.14%	-22.97%	-

Distribution permission

Fund manager

Austria, Germany, Switzerland, Czech Republic

Berger, Max

¹ Important note on update status: The displayed date refers exclusively to the calculation of the NAV.
2 The Mountain-View Data Fund Rating calculates a computative ranking for funds using yield, volatility and trend data. For more information visit MVD Funds Rating

³ Displays the Ethical-Dynamical Ratio calculated according to standard criteria. The maximum value is 100. For more information visit EDA





DWS Invest Corporate Hybrid Bonds FC / LU1245923302 / DWS2AR / DWS Investment SA

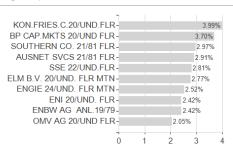
Assessment Structure



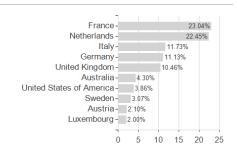
60

80 100

Largest positions



Countries



Issuer Duration Currencies

