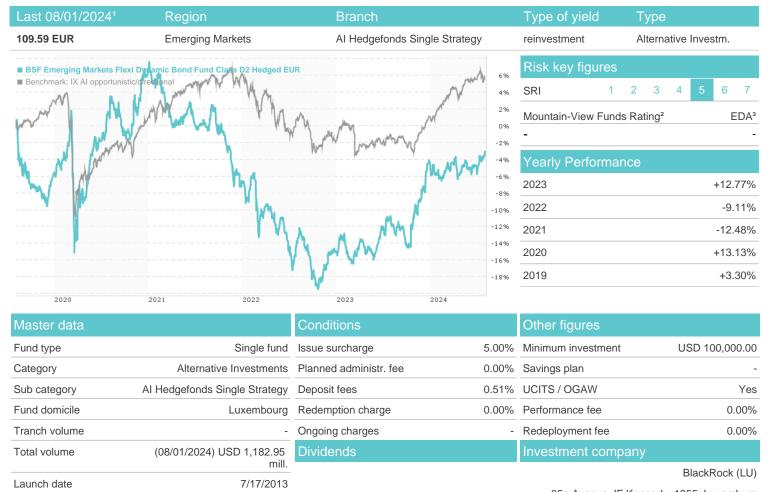




BSF Emerging Markets Flexi Dynamic Bond Fund Class D2 Hedged EUR / LU0949128226 / A1W1NA / BlackRock (LU)



35a Avenue JF Kennedy, 1855, Luxemburg

Luxembourg

https://www.blackrock.com

Performance	1M	6M	YTD	1Y	2Y	3Y	5Y	Since start
Performance	+2.45%	+2.20%	+1.17%	+8.88%	+12.25%	-3.61%	-2.68%	+9.59%
Performance p.a.	-	-	-	+8.86%	+5.94%	-1.22%	-0.54%	+0.83%
Sharpe ratio	6.19	0.18	-0.34	0.84	0.39	-0.74	-0.53	-0.40
Volatility	4.73%	4.65%	4.74%	6.26%	5.98%	6.57%	7.94%	7.08%
Worst month	-	-1.24%	-1.36%	-2.39%	-4.61%	-5.27%	-9.08%	-9.08%
Best month	-	1.22%	4.13%	4.13%	4.13%	4.13%	5.92%	5.92%
Maximum loss	-0.66%	-2.81%	-2.81%	-3.94%	-8.30%	-21.44%	-25.15%	-

KESt report funds

Business year start

Sustainability type

Fund manager

Austria, Germany, Switzerland, Luxembourg

Yes

01.06.

Michal Wozniak

Amer Bisat, Laurent Develay,

¹ Important note on update status: The displayed date refers exclusively to the calculation of the NAV.
2 The Mountain-View Data Fund Rating calculates a computative ranking for funds using yield, volatility and trend data. For more information visit MVD Funds Rating



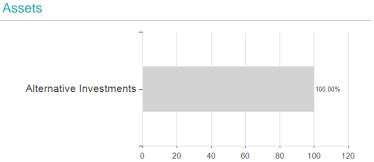


BSF Emerging Markets Flexi Dynamic Bond Fund Class D2 Hedged EUR / LU0949128226 / A1W1NA / BlackRock (LU)

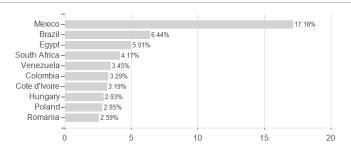
3 Displays the Ethical-Dynamical Ratio calculated according to standard criteria. The maximum value is 100. For more information visit EDA

Assessment Structure






Countries



Largest positions



Currencies

