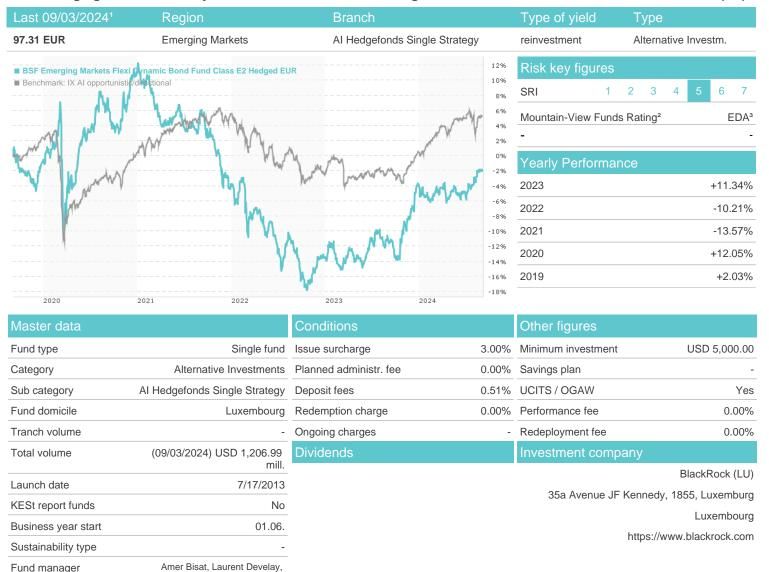




# BSF Emerging Markets Flexi Dynamic Bond Fund Class E2 Hedged EUR / LU0949128143 / A1W1NB / BlackRock (LU)



Performance	1M	6M	YTD	1Y	2Y	3Y	5Y	Since start
Performance	+1.00%	+3.01%	+1.98%	+10.48%	+12.30%	-7.44%	-1.49%	-2.69%
Performance p.a.	-	-	-	+10.48%	+5.98%	-2.54%	-0.30%	-0.24%
Sharpe ratio	2.58	0.57	-0.11	1.15	0.43	-0.92	-0.48	-0.53
Volatility	3.80%	4.57%	4.66%	6.15%	5.92%	6.56%	7.79%	7.05%
Worst month	-	-1.35%	-1.46%	-2.47%	-4.71%	-5.36%	-8.89%	-8.89%
Best month	-	1.86%	4.01%	4.01%	4.01%	4.01%	5.81%	5.81%
Maximum loss	-0.67%	-2.83%	-2.83%	-3.06%	-6.36%	-22.52%	-26.80%	-

Austria, Germany, Switzerland

Michal Wozniak

<sup>1</sup> Important note on update status: The displayed date refers exclusively to the calculation of the NAV.
2 The Mountain-View Data Fund Rating calculates a computative ranking for funds using yield, volatility and trend data. For more information visit MVD Funds Rating



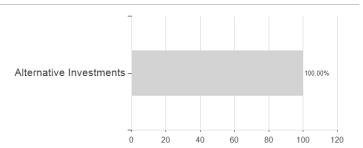


# BSF Emerging Markets Flexi Dynamic Bond Fund Class E2 Hedged EUR / LU0949128143 / A1W1NB / BlackRock (LU)

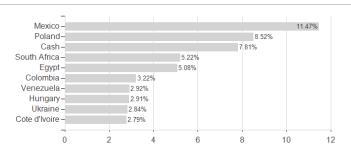
3 Displays the Ethical-Dynamical Ratio calculated according to standard criteria. The maximum value is 100. For more information visit EDA

### Assessment Structure

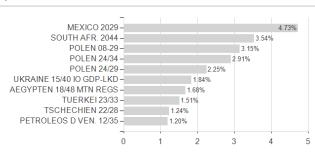




## Countries



# Largest positions



## Currencies

