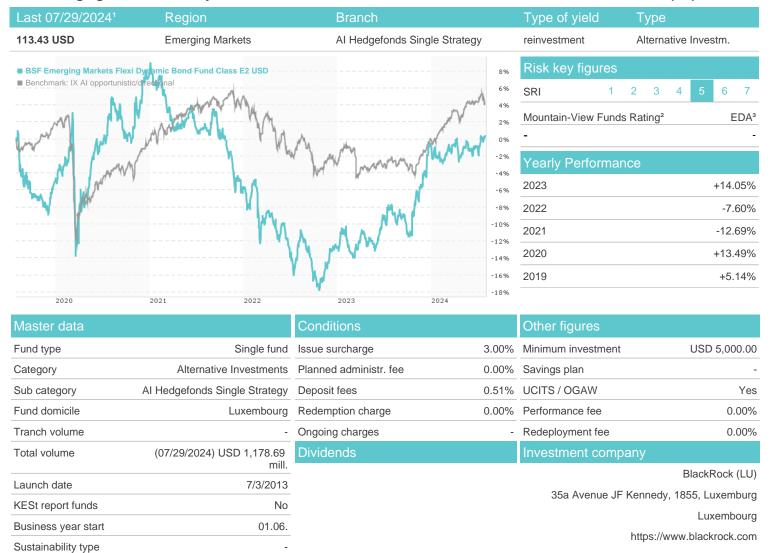




# BSF Emerging Markets Flexi Dynamic Bond Fund Class E2 USD / LU0949128499 / A1W1M9 / BlackRock (LU)



Performance	1M	6M	YTD	1Y	2Y	3Y	5Y	Since start
Performance	+2.01%	+2.56%	+0.92%	+8.69%	+15.29%	-0.80%	+0.40%	+13.43%
Performance p.a.	-	-	-	+8.72%	+7.36%	-0.27%	+0.08%	+1.14%
Sharpe ratio	5.23	0.33	-0.43	0.81	0.62	-0.60	-0.45	-0.36
Volatility	4.95%	4.62%	4.75%	6.30%	6.02%	6.54%	7.88%	7.04%
Worst month	-	-1.34%	-1.34%	-2.31%	-4.35%	-5.21%	-8.77%	-8.77%
Best month	-	1.24%	4.28%	4.28%	4.28%	4.28%	5.87%	5.87%
Maximum loss	-0.67%	-2.75%	-2.75%	-4.10%	-7.90%	-20.59%	-24.52%	-

Fund manager

Austria, Germany, Switzerland

Amer Bisat, Laurent Develay,

Michal Wozniak

<sup>1</sup> Important note on update status: The displayed date refers exclusively to the calculation of the NAV.
2 The Mountain-View Data Fund Rating calculates a computative ranking for funds using yield, volatility and trend data. For more information visit MVD Funds Rating



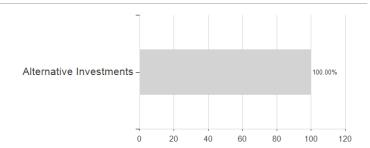


# BSF Emerging Markets Flexi Dynamic Bond Fund Class E2 USD / LU0949128499 / A1W1M9 / BlackRock (LU)

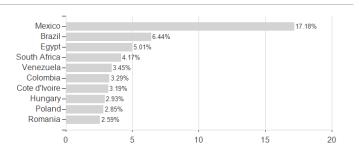
3 Displays the Ethical-Dynamical Ratio calculated according to standard criteria. The maximum value is 100. For more information visit EDA

### Assessment Structure

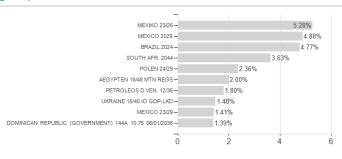
# Assets



## Countries



# Largest positions



# Currencies

