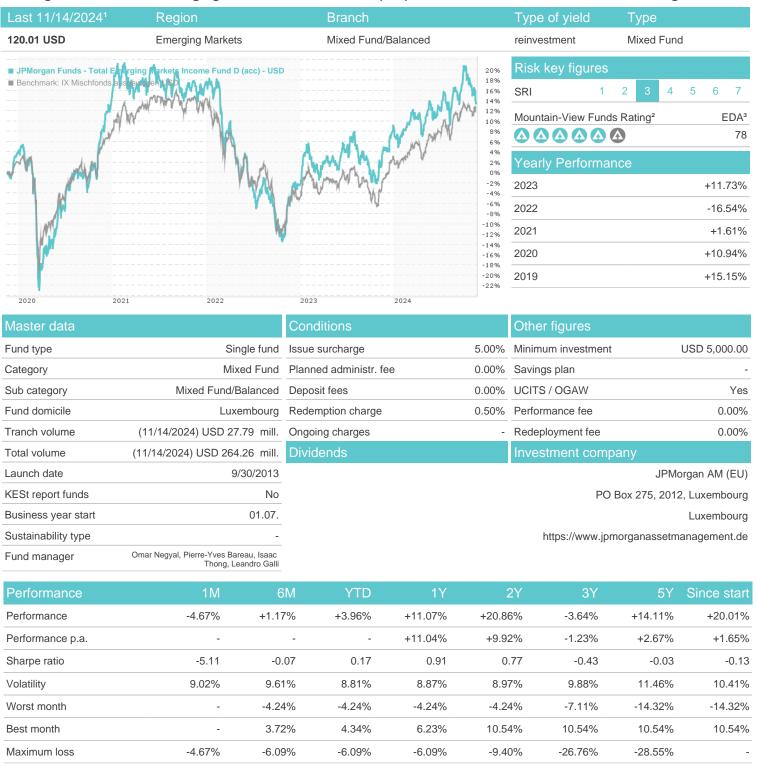




# JPMorgan Funds - Total Emerging Markets Income Fund D (acc) - USD / LU0972618903 / A1W5M8 / JPMorgan AM



## Distribution permission

Austria, Germany, Switzerland, United Kingdom, Luxembourg, Czech Republic

<sup>1</sup> Important note on update status: The displayed date refers exclusively to the calculation of the NAV.

The Montain-View Data Fund Rating calculates a computative ranking for funds sating vield, volatility and trend data. For more information visit MVD Funds Rating

<sup>3</sup> Displays the Ethical-Dynamical Ratio calculated according to standard criteria. The maximum value is 100. For more information visit



# JPMorgan Funds - Total Emerging Markets Income Fund D (acc) - USD / LU0972618903 / A1W5M8 / JPMorgan AM

## Assessment Structure

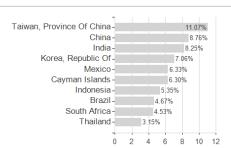
0

# Assets Stocks - 55.15% Bonds - 32.62% Mutual Funds - 8.37% Cash - 1.06%


40

60

## Countries



## Largest positions



# Issuer Duration Currencies

