



CT (Lux) Global Convertible Bond I Inc CHF Hedged / LU0841767378 / A1W4Y5 / Carne Gl. Fd. M.(LU)

| Last 08/01/2024 ¹ | Region | | Branch | | | Type of yield | Туре | | |
|--|------------------------------|----------|-------------------------|-------------------|--|--|-----------------------------------|---|--|
| 11.31 CHF | Worldwide | orldwide | | Convertible Bonds | | | paying dividend Fixed-Income Fund | | |
| ■ CT.(Lux) Global Convertible ■ Benchmark: IX Anleihen Wan | A B SPINICE SI | | 2023 | 2024 | 18% 16% 14% 12% 10% 8% 69% 49% 09% -29% -49% -69% -8% -10% | Risk key figures SRI 1 Mountain-View Funds A A A A A Yearly Performar 2023 2022 2021 2020 2019 | A | 5 6 7 EDA ³ 75 +2.09% -16.04% +2.11% +9.67% +8.80% | |
| Master data | | | Conditions | | | Other figures | | | |
| Fund type | Single t | fund | Issue surcharge | | 5.00% | Minimum investment | EUR | 1,000,000.00 | |
| Category | Вс | onds | Planned administr. fee | | 0.00% | Savings plan | | - | |
| Sub category | Convertible Bonds | | Deposit fees 0.50 | | 0.50% | UCITS / OGAW | | Yes | |
| Fund domicile | Luxembourg | | Redemption charge 0.00% | | 0.00% | Performance fee | | 0.00% | |
| Tranch volume | (08/01/2024) EUR 0.009 mill. | | Ongoing charges | | - | Redeployment fee | | 0.00% | |
| Total volume | (11/03/2020) EUR 184.04 | mill. | Dividends | | | Investment comp | any | | |
| Launch date | 4/12/2 | 2013 | 15.01.2019 | | 0.07 CHF | | Carne | Gl. Fd. M.(LU) | |
| KESt report funds | Yes | | | | 0.02 CHF | 3 Rue Jean Piret, 2350, Luxembu | | 0, Luxemburg | |
| Business year start | 01 | .10. | 05.01.2017 | | 0.05 CHF | | | Luxembourg | |
| Sustainability type | | | 04.01.2016 | | 0.06 CHF | | www.ca | rnegroup.com | |
| Fund manager | Anja Eij | king | 29.12.2014 | | 0.09 CHF | | | | |
| Performance | 1M | 6 | M YTD | 1Y | : | 2Y 3Y | 5Y | Since start | |
| Performance | -0.79% | +1.07 | % +0.80% | -0.70% | -1.0 | 5% -14.38% | -0.70% | +12.42% | |
| Performance p.a. | - | | | -0.70% | -0.5 | 3% -5.04% | -0.14% | +1.05% | |
| Sharpe ratio | -1.83 | -0.2 | 24 -0.38 | -0.74 | -0 | .67 -1.29 | -0.55 | -0.43 | |
| Volatility | 6.87% | 6.16 | % 6.03% | 5.91% | 6.2 | 4% 6.74% | 6.83% | 6.04% | |
| Worst month | - | -2.09 | % -2.09% | -3.13% | -5.6 | 9% -5.88% | -8.09% | -8.09% | |
| Best month | - | 2.22 | % 2.47% | 3.99% | 4.4 | 6% 4.87% | 5.21% | 5.21% | |
| Maximum loss | -3.17% | -3.30 | % -3.30% | -7.81% | -9.7 | 2% -21.52% | -21.52% | - | |

Austria, Germany, Switzerland, United Kingdom, Luxembourg

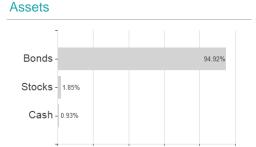
¹ Important note on update status: The displayed date refers exclusively to the calculation of the NAV.
2 The Mountain-View Data Fund Rating calculates a computative ranking for funds using yield, volatility and trend data. For more information visit MVD Funds Rating
3 Displays the Ethical-Dynamical Ratio calculated according to standard criteria. The maximum value is 100. For more information visit EDA






CT (Lux) Global Convertible Bond I Inc CHF Hedged / LU0841767378 / A1W4Y5 / Carne Gl. Fd. M.(LU)

Assessment Structure

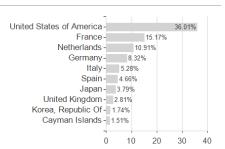


40

Largest positions



Countries



Issuer Duration Currencies

100

