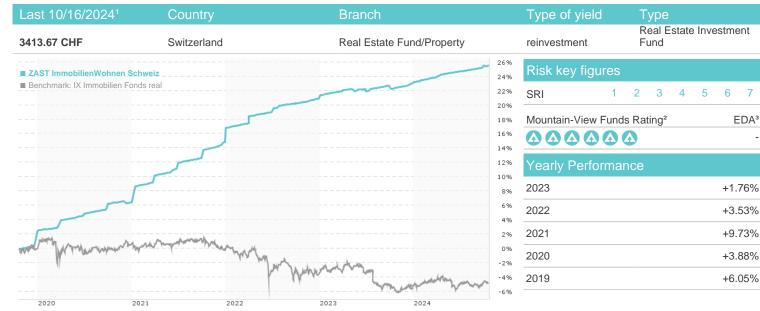


baha WebStation

ZAST ImmobilienWohnen Schweiz / CH0018192903 / A0MP2L / Zurich Invest



Master data		Conditions		Other figures			
Fund type	Single fund	Issue surcharge	7.00%	Minimum investment	UNT 0		
Category	Real Estate	Planned administr. fee	0.00%	Savings plan	-		
Sub category	Real Estate Fund/Property	Deposit fees	0.00%	UCITS / OGAW	-		
Fund domicile	Switzerland	Redemption charge	7.00%	Performance fee	0.00%		
Tranch volume		Ongoing charges	-	Redeployment fee	0.00%		
Total volume	(10/16/2024) CHF 3,501.75 mill.	Dividends		Investment company			
Launch date	4/30/2004				Zurich Invest		
KESt report funds	No	Hagenholzstrasse 60, 8050, Zürich					
Business year start	01.01.	Switzerland					
Sustainability type	-			https://ww	w.zurichinvest.ch		
Fund manager	Zurich Invest AG						

Performance	1M	6M	YTD	1Y	2Y	3Y	5Y	Since start
Performance	+0.24%	+0.98%	+1.98%	+2.55%	+4.27%	+10.21%	+25.59%	+241.37%
Performance p.a.	-	-	-	+2.55%	+2.12%	+3.30%	+4.66%	+6.18%
Sharpe ratio	-0.01	-3.50	-1.99	-1.88	-1.96	0.08	0.83	1.95
Volatility	0.84%	0.36%	0.34%	0.34%	0.55%	1.17%	1.76%	1.53%
Worst month	-	-0.05%	-0.05%	-0.19%	-0.23%	-0.23%	-0.23%	-0.23%
Best month	-	0.40%	0.40%	0.40%	0.55%	2.28%	2.30%	2.42%
Maximum loss	-0.08%	-0.08%	-0.08%	-0.08%	-0.38%	-0.38%	-0.38%	-

Switzerland

1 Important note on update status: The displayed date refers exclusively to the calculation of the NAV.

2 The Mountain-View Data Fund Rating calculates a computative ranking for funds using yield, volatility and trend data. For more information visit MVD Funds Rating

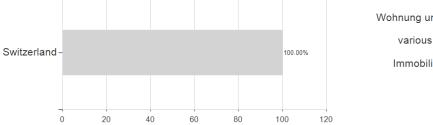
DISCLAIMER: The information on this page are for informational purposes only and should neither an offer to sell nor a solicitation for the purchase of the security or recommendation in favor of the security to be understood, baha GmbH assumes no liability despite thorough searches for the accuracy of the data. Funds data from: www.mountain-view.com. Fact Sheet created by: www.baha.com Created: 10/19/202-

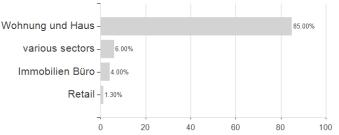


ZAST ImmobilienWohnen Schweiz / CH0018192903 / A0MP2L / Zurich Invest

3 Displays the Ethical-Dynamical Ratio calculated according to standard criteria. The maximum value is 100. For more information visit EDA
Assessment Structure
Assets







baha WebStation

www.baha.com