



Salm - SARA Global Convertibles - Anteilklasse R / LU0815454565 / A1J2PW / Universal-Inv. (LU)

Last 11/04/2024 ¹	Region	Branch			Type of yield	Туре	
126.08 EUR	Worldwide	Convertible Bonds			paying dividend Fixed-Income Fund		ne Fund
■ Salm - SARA Global Conv ■ Benchmark: IX Anleihen W. 40999986		2023	2024	26% 24% 22% 20% 18% 16% 14% 12% 6% 4% 2% 0% -2% -4% -6% -10% -12%	Risk key figures SRI 1 Mountain-View Fund A A A A A Yearly Performa 2023 2022 2021 2020 2019	Δ	5 6 7 EDA ³ 83 +3.47% -19.54% -0.11% +17.83% +9.34%
Master data		Conditions			Other figures		
Fund type	Single fun	d Issue surcharge		4.50%	Minimum investment	i	EUR 50.00
Category	Bond	s Planned administr. f	fee	0.00%	Savings plan		Yes
Sub category	Convertible Bond	s Deposit fees		0.04%	UCITS / OGAW		Yes
Fund domicile	Luxembour	g Redemption charge		0.00%	Performance fee		10.00%
Tranch volume	(11/04/2024) EUR 1.31 mi	I. Ongoing charges		-	Redeployment fee		0.00%
Total volume	(11/04/2024) EUR 116.82 mi	I. Dividends			Investment comp	oany	
Launch date	10/2/201	2 08.01.2020		0.41 EUR		Univ	ersal-Inv. (LU)
KESt report funds	Ye	s 10.02.2015		0.03 EUR	15, rue de Flaxweiler, 6776, Grevenmache		Grevenmacher
Business year start	01.10	0. 10.02.2014		0.05 EUR			Luxembourg
Sustainability type		<u>-</u>			https://wv	ww.universal-in	vestment.com
Fund manager	Constantin Prinz zu Salm-Salm, Benedil Graf von Neippe						
Performance	1M	6M YTD	1Y	2	2Y 3Y	5Y	Since start
Performance	+0.31% +4	79% +5.56%	+12.49%	+11.30	0% -15.18%	+5.56%	+26.93%
Performance p.a.	-		+12.53%	+5.49	9% -5.34%	+1.09%	+2.01%
Sharpe ratio	0.18	1.47 0.65	1.73	0	.37 -1.08	-0.25	-0.17
Volatility	3.42% 4	59% 5.46%	5.49%	6.4	5% 7.79%	8.08%	6.37%
Worst month	- 0	22% -1.68%	-1.68%	-3.4	0% -5.59%	-7.96%	-7.96%
Best month	- 1	51% 3.58%	5.31%	5.3	1% 5.31%	5.31%	5.31%
Maximum loss	-0.64% -3	14% -3.14%	-3.14%	-10.2	1% -26.50%	-27.48%	-

Distribution permission

Austria, Germany, Switzerland, Luxembourg, Czech Republic

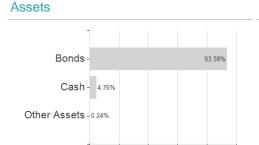
¹ Important note on update status: The displayed date refers exclusively to the calculation of the NAV.
2 The Mountain-View Data Fund Rating calculates a computative ranking for funds using yield, volatility and trend data. For more information visit MVD Funds Rating

³ Displays the Ethical-Dynamical Ratio calculated according to standard criteria. The maximum value is 100. For more information visit EDA



Salm - SARA Global Convertibles - Anteilklasse R / LU0815454565 / A1J2PW / Universal-Inv. (LU)

Assessment Structure




40

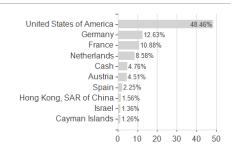
80

100

Largest positions



Countries



Issuer Duration Currencies

