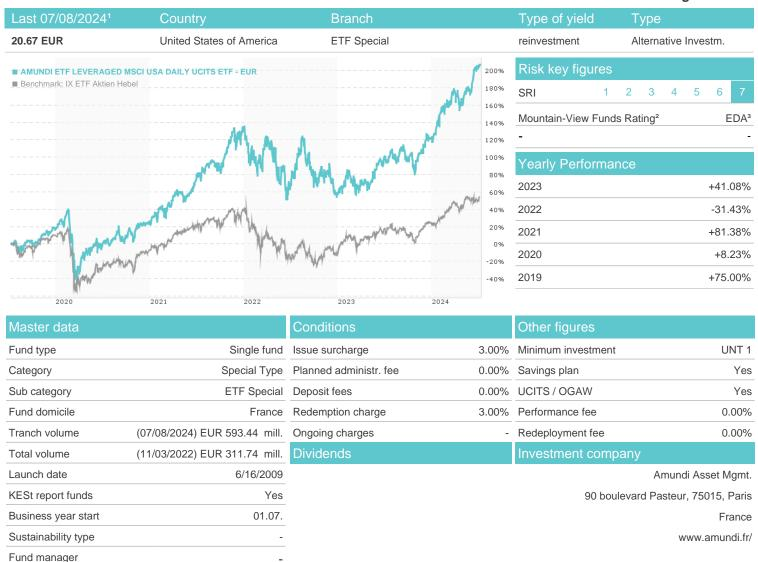




AMUNDI ETF LEVERAGED MSCI USA DAILY UCITS ETF - EUR / FR0010755611 / A0X8ZS / Amundi Asset Mgmt.



Performance	1M	6M	YTD	1Y	2Y	3Y	5Y	Since start
Performance	+5.84%	+36.93%	+38.00%	+57.89%	+67.16%	+73.18%	+209.47%	+4873.71%
Performance p.a.	-	-	-	+58.09%	+29.25%	+20.07%	+25.32%	+29.59%
Sharpe ratio	8.13	3.87	3.86	2.39	0.82	0.48	0.51	0.73
Volatility	13.02%	21.74%	21.56%	22.83%	31.14%	34.43%	42.36%	35.44%
Worst month	-	-6.84%	-6.84%	-6.84%	-18.01%	-18.01%	-29.34%	-29.34%
Best month	-	11.20%	11.20%	11.70%	25.12%	25.12%	26.73%	26.73%
Maximum loss	-1.54%	-8.94%	-8.94%	-15.83%	-31.01%	-35.62%	-59.40%	-

Distribution permission

Germany

¹ Important note on update status: The displayed date refers exclusively to the calculation of the NAV.

² The Mountain-View Data Fund Rating calculates a computative ranking for funds using yield, volatility and trend data. For more information visit MVD Funds Rating

³ Displays the Ethical-Dynamical Ratio calculated according to standard criteria. The maximum value is 100. For more information visit EDA





AMUNDI ETF LEVERAGED MSCI USA DAILY UCITS ETF - EUR / FR0010755611 / A0X8ZS / Amundi Asset Mgmt.

Assessment Structure



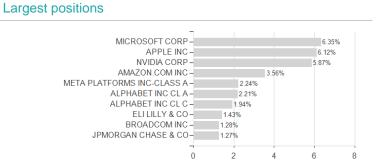


60

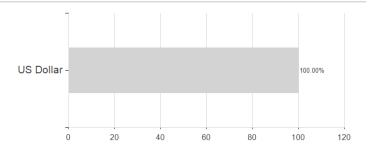
80

100

120



Currencies Branches



20

