



## FBG Global Return Strategy ESG Klasse 1 / CH0036321831 / A0NBMX / LLB Swiss Investment

Last 11/06/20241	Region		Branch			Type of yield	Туре	
44.09 EUR	Worldwide		Multi-asset			paying dividend	Mixed Fund	
■ FBG Global Return Strat  ■ Benchmark: IX NI Mischfo		M	0.3	0.15	12% 10% 8% 6% 4% 2% 0% -2% -4% -6% -6% -10%	Risk key figures  SRI 1  Mountain-View Funds  A A A A A A  Yearly Performan  2023  2022  2021  2020  2019		5 6 7  EDA <sup>3</sup> 75  +5.79% -10.32% +3.08% +0.24% +5.81%
Master data	2021 2022		Conditions	2024		Other figures		
Fund type	Single	fund	Issue surcharge		0.00%	Minimum investment		EUR 0.00
Category	Mixed		Planned administr. fee		0.00%	Savings plan		-
Sub category	Multi-a		Deposit fees		0.20%	UCITS / OGAW		
Fund domicile	Switze	rland	Redemption charge		0.00%	Performance fee		0.00%
Tranch volume	(11/06/2024) EUR 17.24 mill.		Ongoing charges	-		Redeployment fee		0.00%
Total volume	(11/06/2024) EUR 26.65	mill.	Dividends			Investment compa	any	
Launch date	2/1/	2008	25.03.2024	(	0.15 EUR		LLB Swi	ss Investment
KESt report funds	No		27.03.2023 0.30 EU		0.30 EUR	Claridenstrasse 20, 8002, Zürid		, 8002, Zürich
Business year start	01.01.		21.03.2022		0.20 EUR		Switzerland	
Sustainability type	Ethics/ecology		23.03.2021	0.32 EUR		https://www.lbswiss.ch		
Fund manager	Frankfurter Bankgesellschaft	(CH) AG	23.03.2020	(	).31 EUR			
Performance	1M	6	M YTD	1Y	4	2Y 3Y	5Y	Since start
Performance	-0.25%	+2.01	% +2.25%	+6.40%	+10.5	3% -2.97%	+0.68%	+4.75%
Performance p.a.	-			+6.39%	+5.1	3% -1.00%	+0.14%	+0.33%
Sharpe ratio	-2.77	0.	41 -0.16	1.37	0	75 -1.15	-0.72	-0.83
Volatility		2 30	% 2.42%	2.44%	2.78	3% 3.52%	4.08%	3.30%
,	2.18%	2.00						
Worst month	2.18%	-0.83	-0.83%	-0.83%	-1.0	3% -3.98%	-7.27%	-7.27%
	2.18%			-0.83% 2.72%	-1.03 2.72		-7.27% 3.53%	-7.27% 3.53%

Switzerland

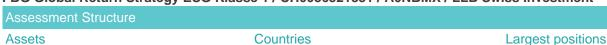
<sup>1</sup> Important note on update status: The displayed date refers exclusively to the calculation of the NAV.
2 The Mountain-View Data Fund Rating calculates a computative ranking for funds using yield, volatility and trend data. For more information visit MVD Funds Rating
3 Displays the Ethical-Dynamical Ratio calculated according to standard criteria. The maximum value is 100. For more information visit EDA



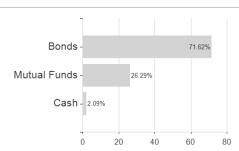
Issuer

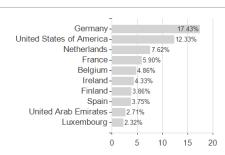



## FBG Global Return Strategy ESG Klasse 1 / CH0036321831 / A0NBMX / LLB Swiss Investment

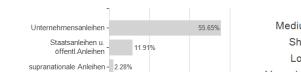


**Duration** 





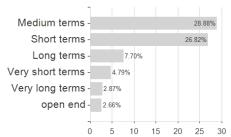


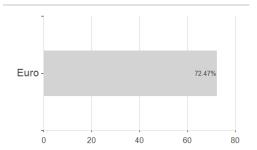


40

Barmittel - 2.09%

Bankschuldverschreibung - 1.79%





Currencies